

Mentor ePolls Polling for Groups

What is ePolls?

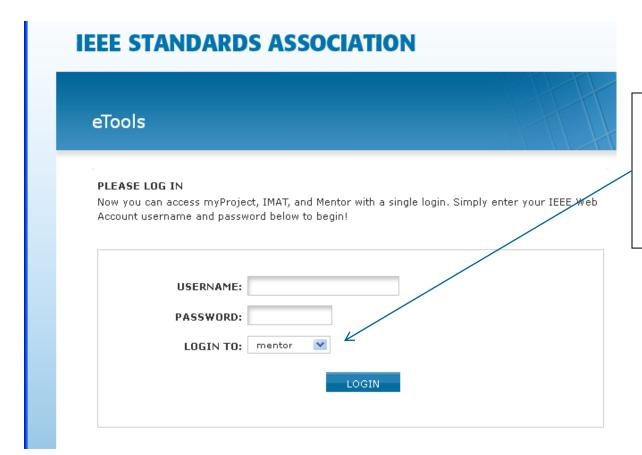
- ePolls is the newest feature of Mentor, the IEEE tool for Working Group collaboration.
- ePolls allows group officers to set up online ballots strictly for the use of their groups.
- ePolls is structured similarly to the myBallot section of myProject™, but is flexible enough to be used for whatever the group wishes to use it for.
- Unlike myBallot, ePolls will not: handle group balance, allow for recirculations or create automatic notifications and invitations.

How do I access ePolls?

- Access ePolls from your group's mentor area.
- You must request access to ePolls for your mentor group.
- Email <u>myproject-admin@standards.ieee.org</u> to request ePolls, or contact your staff liaison for more information. A complete list of staff liaisons can be found here: https://development.standards.ieee.org/pub/liaisons
- Access mentor at:

https://development.standards.ieee.org/my-site

Accessing ePolls



Log into Mentor using your IEEE username and password. Select "mentor" from the "LOGIN TO" menu.

Accessing ePolls

Home | Wiki | Blog | Documents | Mail



Welcome to Mentor TEST SITE

mentor ▼ | eTools|Logout

1900
1900.5

25-Jul-2011 08:39:35 ET

Mentor is currently providing services to the following groups. If your group is interested in using this tool, please contact your IEEE-SA Staff Liaison for more information.

NOTE: A comprehensive listing of all Smart Grid Working Groups who are using Mentor can be found here

IEEE Personal Health Devices Working Group

IEEE RMLT WG13

IEEE 1547.7 Working Group

IEEE SCC21 P1547.8 Working Group

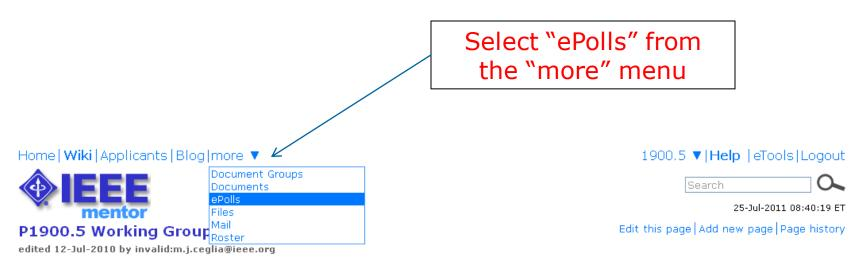
IEEE 1725 Working Group

IEEE 1900 Working Group

IEEE 1901 Working Group

Select your group from the dropdown menu

Accessing ePolls



Welcome to the Policy Language and Architectures for Managing Cognitive Radio for Dynamic Spectrum Access Applications working group document repository.

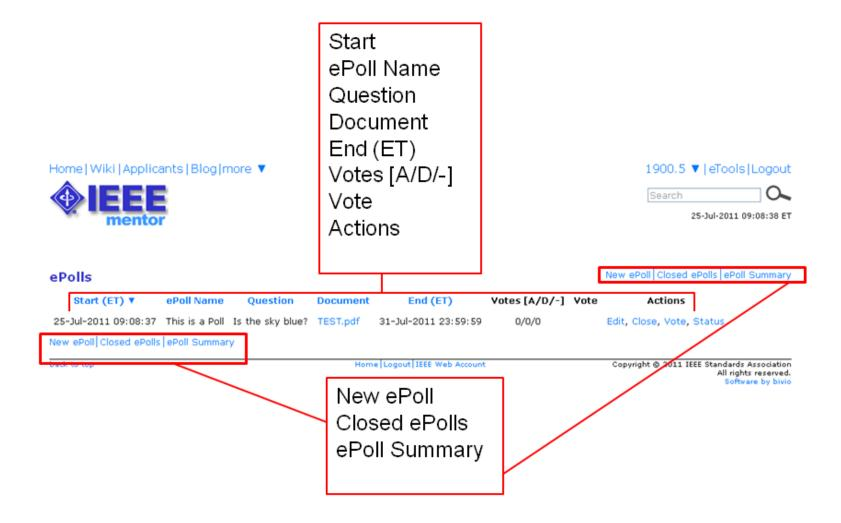
If you are a member of the working group, please verify that you have signed up for the P1900.5 working group listing in myProject. Verification can be made by accessing the Manage Activity Profile link found on the myProject home screen.

Steps:

- 1. Please access the myProject system (https://development.standards.ieee.org)
- 2. Once you have accessed the myProject Home screen, click on Manage Activity Profile
- 3. Once there, please click the (+) sign to expand the IEEE-SASB Coordinating Committees listing
- 4. Once the screen refreshes, click the (+) sign to expand the SCC41 Dynamic Spectrum Access Networks listing
- 5. Lastly, place a check mark in the working group listing and hit continue

Edit this page Add new page Page history

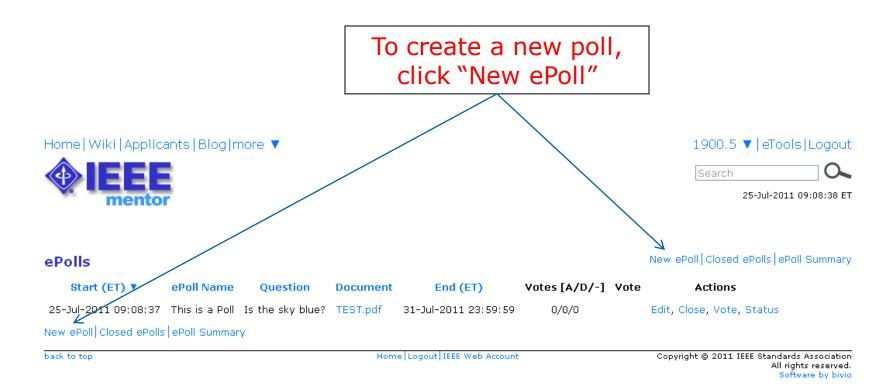
ePolls Features



ePolls Features

- •**Start** This is the date and time the poll was opened. All times are US Eastern Time.
- •ePoll Name This is the name of the poll.
- •Question This is the question you are responding to with your vote
- •**Document** This is a file related to the poll. This is useful for taking preliminary ballots on a draft document, but polls can also be created without a file.
- •End This is the date and time the poll will close. All times are US Eastern Time.
- •Votes [A/D/-] This is a tally of the votes cast [A Approve, D Disapprove, Abstain].
- •**Vote** This is your current vote on the poll.
- •Actions These are all of the actions you have available to you for a particular poll. The available actions will change depending on the status of the poll and your particular access level.
 - •Edit Edit the poll
 - •Close Close the poll
 - •Vote Vote or make comments on the poll
- •Status View voting results and comments
- •New ePoll Use this to create a new poll (will only be available to officers).
- •Closed ePolls This shows all polls that have ended.
- •ePoll Summary This allows you to view all of the votes cast for all polls in a specified date range.

Creating a New Poll (Admins/Officers)



Creating a New Poll (Admins/Officers)

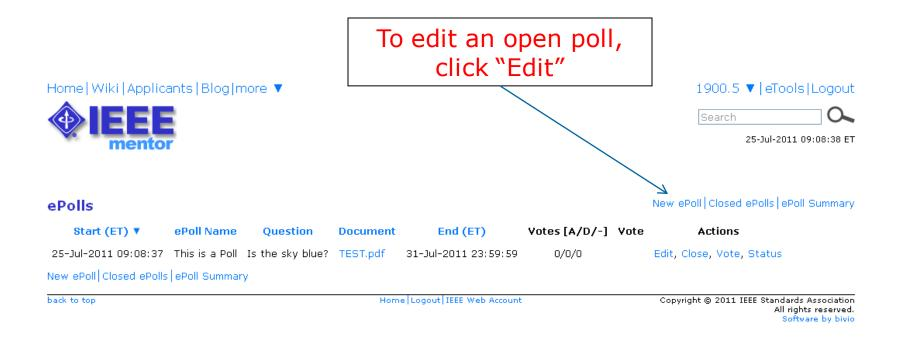
WEEE mentor		Fill out the fields and click "OK" to
New ePoll ePoll Name:	Preliminary Ballot on the Documen	create your poll.
Question:	Is this document ready to move forward?	
	.ai	
Document:	\\locker\home\gmarchin\My Documents\TEST.dc Browse	
	07/22/2011 mm/dd/yyyy, leave empty for an open-ended ePoll.	
Туре:	One vote per user	
	☑ Voting Member	
	Observer	
	▼ Non Voting Member	
Comment Format:	Comment, Category, Page Number, Subclause, Line Number, Proposed Change, N	Must Be Satisfied 💌
Additional Invitations:	.:	
	Enter the email addresses of any additional people to receive an invitation to join the balloting group. Delimit each email address with a space or comma. OK Cancel	

Open ePolls

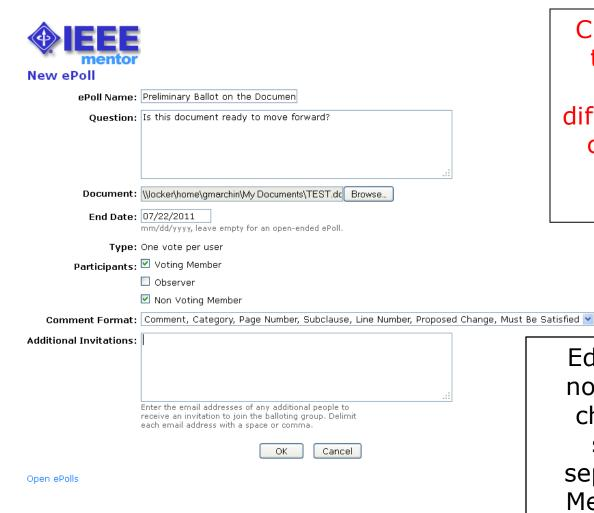
Creating a New Poll (Admins/Officers)

- **ePoll Name** Enter a unique name for your poll, this cannot be the same as another poll either open or closed.
- Question The question that will be answered by the approve/disapprove vote.
 Place all instructions for the specific poll in this box.
- **Document** Upload a file if the poll is related to a specific document. You can only upload one file. If multiple files are required, create a .zip file first.
- **End Date** Specify the date you would like the poll to close (use mm/dd/yyyy format e.g. 01/01/2012) or leave this box empty for an open-ended poll.
- Participants (Working Groups only) All IC group involvement levels will have voting access to ePolls. Place a check in the box next to the involvement level of participants you would like to have access to the poll. For Working Groups, these involvement levels can be managed through myProject™. Users who have not been given an involvement level are classified as "interested" and will not have access to ePolls.
- **Comment Format** Select the level of structure you would like to be available for comments depending on what your poll is being used for.
- Additional Invitations You can send email notifications about this poll by placing email addresses in this box. This is only a notification; users will not be able to access the poll unless they have already joined your group and been given the appropriate membership status.

Editing a Poll (Admins/Officers)



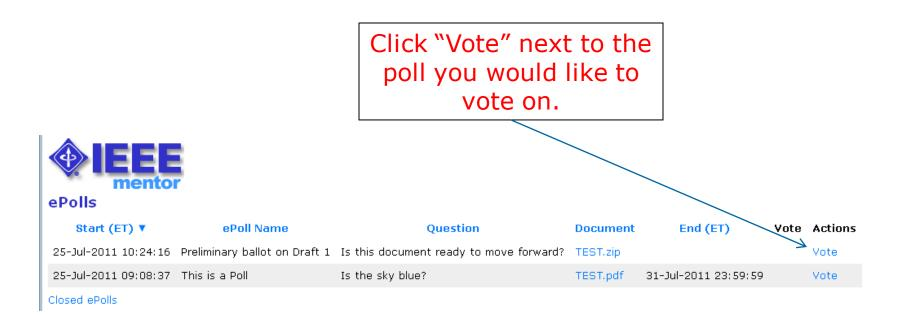
Editing a Poll (Admins/Officers)



Change any of the fields or upload a different file and click "OK" to save your changes.

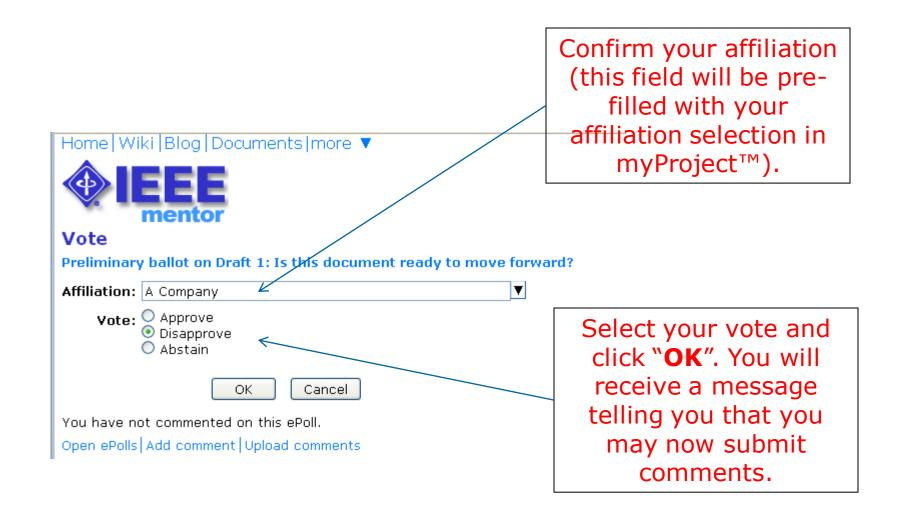
Editing a poll does not notify the group of the change. Notifications should be handled separately through the Mentor email function.

Voting on a Poll



Votes can be changed by the individual voter at any time during the poll period.

Voting on a Poll



Submitting Comments

To submit a comment, click "Add comment". Home Wiki Blog Documents more ▼ Comments are only visible by the Vote commenter and group Preliminary ballot on Draft 1: Is this document ready to move forward? officers. Comments are not ₹ Affiliation: A Company required and the ability Vote: O Approve to comment is not Disapprove O Abstain dependant on the type of vote, but you must Cancel vote first in order to You have not commented on this ePoll. make comments. You may make multiple Open ePolls Add comment Upload comments comments on a single poll.

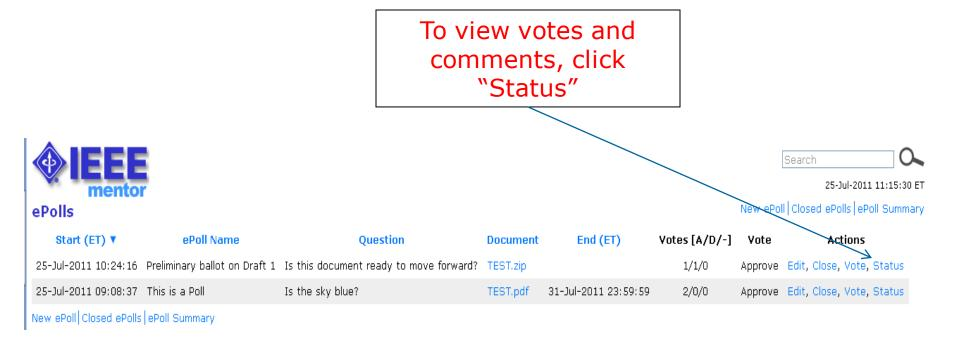
Submitting Comments



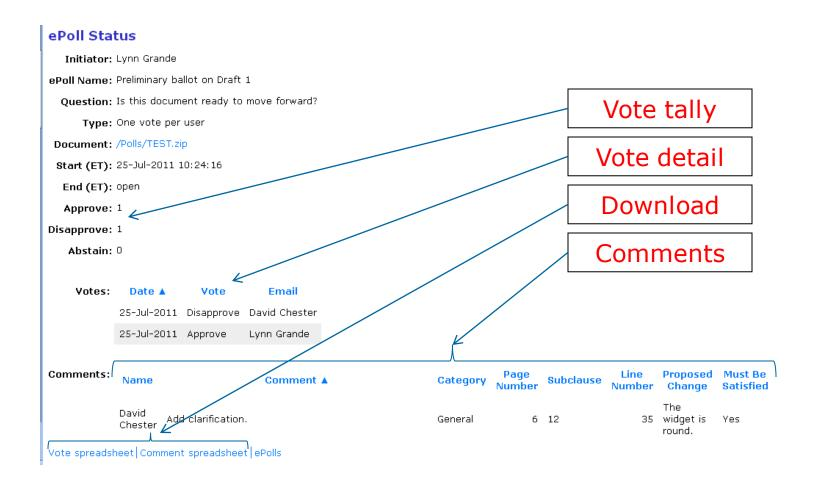
Fill out the fields and click "OK" to save your comment.

- The fields available may change.
- Admins/Officers have the ability to determine which fields they want displayed.

Viewing Votes and Comments (Admins/Officers)



Viewing Votes and Comments (Admins/Officers)



Closing a Poll (Admins/Officers)

To close a poll before it's end date or close an open-ended poll, click "Close"

You cannot edit or vote on closed polls, but you can access results in "Closed ePolls"

New exoll | Closed ePolls | ePoll Summary **ePolls** Start (ET) ▼ ePoll Name Question Document End (ET) Votes [A/D/-] Actions 25-Jul-2011 10:24:16 Preliminary ballot on Draft 1 Is this document ready to move forward? TEST.zip 1/1/0 Approve Edit, Close, Vote, Status 25-Jul-2011 09:08:37 This is a Poll Is the sky blue? 2/0/0 Approve Edit, Close, Vote, Status TEST.pdf 31-Jul-2011 23:59:59

New ePoll | Closed ePolls | ePoll Summary

25-Jul-2011 11:15:30 ET

Search

For More Information

Mentor ePolls User Guide

https://mentor.ieee.org/etools_documentation/dcn/11/etools_documentation-11-0012-00-MENT-epolls-user-guide.pdf

Mentor help pages

https://mentor.ieee.org/mentor-help/bp/StartPage

Contact Your Staff Liaison

https://development.standards.ieee.org/pub/liaisons