## A distributed spectrum monitoring system

#### **Authors:**

Name	Company	Address	Phone	email
Gianni Cerro	University of Cassino and Southern Lazio	Via G. Di Biasio 43, 03043 Cassino (FR), Italy	+3907762993683	g.cerro@unicas.it
Gianfranco Miele	Pegaso Online University	Piazza Trieste e Trento 48, 80132 Naples Italy	+393288411807	gianfranco.miele@unipegaso.it

**Notice:** This document has been prepared to assist IEEE 802.22. It is offered as a basis for discussion and is not binding on the contributing individual(s) or organization(s). The material in this document is subject to change in form and content after further study. The contributor(s) reserve(s) the right to add, amend or withdraw material contained herein.

**Release:** The contributor grants a free, irrevocable license to the IEEE to incorporate material contained in this contribution, and any modifications thereof, in the creation of an IEEE Standards publication; to copyright in the IEEE's name any IEEE Standards publication even though it may include portions of this contribution; and at the IEEE's sole discretion to permit others to reproduce in whole or in part the resulting IEEE Standards publication. The contributor also acknowledges and accepts that this contribution may be made public by IEEE 802.22.

Patent Policy and Procedures: The contributor is familiar with the IEEE 802 Patent Policy and Procedures <a href="http://standards.ieee.org/guides/bylaws/sb-bylaws.pdf">http://standards.ieee.org/guides/bylaws/sb-bylaws.pdf</a> including the statement "IEEE standards may include the known use of patent(s), including patent applications, provided the IEEE receives assurance from the patent holder or applicant with respect to patents essential for compliance with both mandatory and optional portions of the standard." Early disclosure to the Working Group of patent information that might be relevant to the standard is essential to reduce the possibility for delays in the development process and increase the likelihood that the draft publication will be approved for publication. Please notify the Chair Apurva Mody <a href="https://standard.increases-notify">apurva.mody@ieee.org</a> as early as possible, in written or electronic form, if patented technology (or technology under patent application) might be incorporated into a draft standard being developed within the IEEE 802.22 Working Group. If you have questions, contact the IEEE Patent Committee Administrator at patcom@iee.org.

### **Overview**

- 1. WHAT does *DUAL-USE* mean?
- 2. WHAT is a *SMS* (Spectrum Monitoring System)?
- 3. WHICH *SDR* platform is used?
- 4. HOW the system works?
- 5. WHICH sensing algorithms are employed?

### Section I: DUAL – USE meaning

Dual-use products, services and technologies can address the needs of both defense and civil communities. A large and increasing number of technologies are generic and not specific to single civil or military applications.\*

Dual-use technology transfer is the ability to adapt a technology developed in one sector (defense or civil) for use in the other (civil or defense).\*

\*EU funding for *dual use* - Guide for Regions and SMEs, European Commission, October 2014

# Section II: WHAT is a SMS (Spectrum Monitoring System)?

• It can be configured as a support system for cognitive radio devices for continuous evaluation of spectral opportunity.

#### Features:

- fast sensing times;
- tunable accuracy;
- wide frequency range;
- fast network connection;
- wide geographical area coverage;
- security;
- cost-effective system.

#### doc.: IEEE 802.22-16/0017r0

### Section III: WHICH SDR platform is used?

#### **Instrument specifications:**

#### Processing unit:

ARM Cortex A9, 667 MHz clock frequency, dual core;

FPGA unit: Xilinx 7 Series;

RAM: 1GB DDR3 for ARM, 512 MB DDR3 for FPGA logic;

#### ETTUS E310 SDR\*



#### RF features:

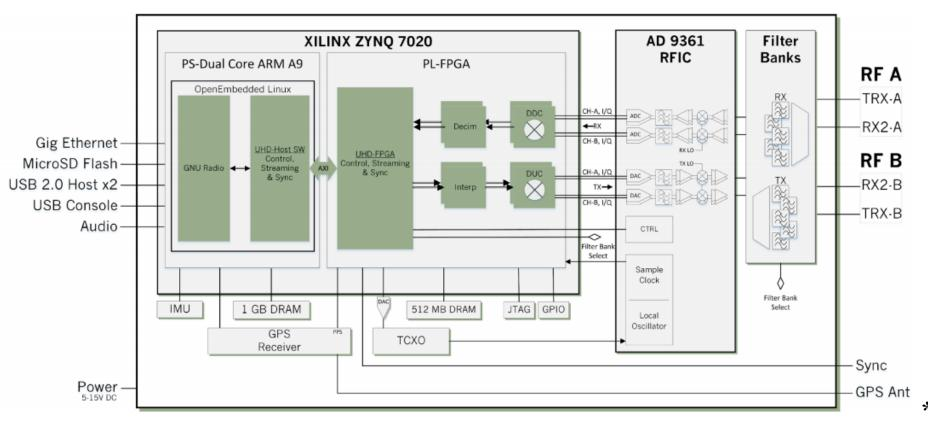
frequency range 70 MHz – 6 GHz, up to 56 MHz of instantaneous bandwidth; 2 RX, 2 TX chains Filter banks

#### Peripherals:

10/100/1000 BASE-T Ethernet, GPS receiver, USB support.

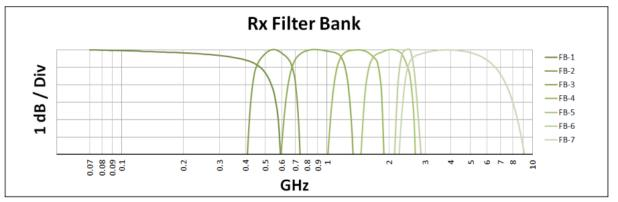
\*https://www.ettus.com/content/files/USRP\_E310\_Datasheet.pdf

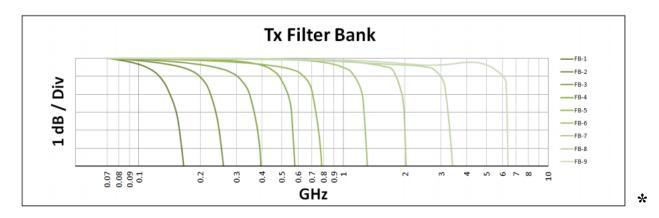
## Section III: WHICH SDR platform is used? Part 2: block diagram



\*https://www.ettus.com/content/files/USRP\_E310\_Datasheet.pdf

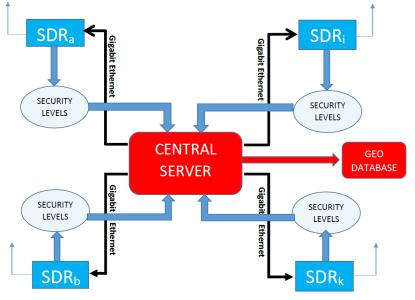
# Section III: WHICH SDR platform is used? Part 3: filter bank response





\*https://www.ettus.com/content/files/USRP\_E310\_Datasheet.pdf

### Section IV: HOW the system works?



In phase 2, SDRs perform sensing according to the received parameters and additional information consisting of time-stamp, task execution time and GPS coordinates is provided together with occupancy data.

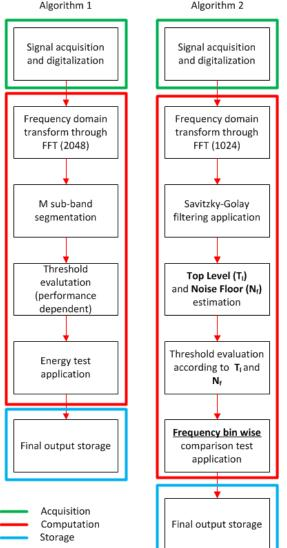
#### Three phases:

- 1. Initialization;
- 2. Sensing stage;
- 3. Data collection and storage.

In **phase 1**, the central server initializes the sensing devices with the features of the sensing phase: frequency interval, performance and time constraints, final user of the sensing (civil or military).

In phase 3, data are cyphered with different cryptoschemes, depending on the sensing final user. In particular, AES 256 and 3-DES cryptoschemes are adopted in military and civil case, respectively. Then, the cyphered data are sent to the central server, results are evaluated and proper information is transferred to the geolocation database.

## Section V: WHICH sensing algorithms are



employed?

Algorithm 1 is employed for military purposes:

- Very fast computation
- Very high frequency resolution
- Algorithm is tunable to obtain predetermined sensing performance.

Algorithm 2 is employed for civil purposes:

- Heavier computation;
- Poorer resolution in FFT but binbased detection;
- Filtering stage