Project: <u>IEEE P802.15 Working Group for Wireless Personal Area</u> <u>Networks (WPANs)</u>

Submission Title : Proposal of P-FSK modulation scheme for NG-SUN PHY

Date Submitted : January 15, 2025

- Source : Sangsung Choi(A2UICT), Mi-Kyung Oh(ETRI)
- **Re :** TG4ad Next Generation SUN PHYs
- **Abstract :** This is a proposal of position-based FSK (P-FSK) modulation scheme that enables power-saving transmissions in NG-SUN PHY. The resulting position-based P-FSK modulation enables to decrease the SNR per bit required to achieve a target bit error rate on the minimum increase in complexity.
- Purpose: Discussion
- **Notice:** This document has been prepared to assist the IEEE P802.15.4ad It is offered as a basis for discussion and is not binding on the contributing individual(s) or organization(s). The material in this document is subject to change in form and content after further study. The contributor(s) reserve(s) the right to add, amend or withdraw material contained herein.
- **Release:** The contributor acknowledges and accepts that this contribution becomes the property of IEEE and may be made publicly available by P802.15.

Introduction

- This is a proposal of position-based FSK (P-FSK) modulation scheme that enables power-saving transmissions in NG-SUN PHY.
- This document includes
 - SUN Application Scope
 - Modulation Proposal for NG-SUN PHY
 - Conventional FSK Modulation
 - Concept of P-FSK Modulation
 - P-FSK Transmitter & Receiver
 - Theoretical BER Performance
 - Performance Simulation

SUN Application Scope

- The IoT industry world has been continuously working to expand the scope of SUN applications.
 - Early SUN applications focused on wireless metering services for utilities such as electricity, water, and gas.
 - Recently, SUN applications have expanded into smart monitoring services in various industries such as smart cities, smart factories, smart farms, and etc.
- Monitoring applications in the future IoT industry will require improved performance over existing SUN PHYs.
 - Ultra-low energy operation that can provide years of battery life
 - Long-range communication in a star topology considering congested environments
 - High reliability and robustness even in harsh environments with severe interference and multi-path effects
 - Low data rate wireless connectivity with simple and low-cost devices

Modulation Proposal for NG-SUN PHY

- IEEE 802.15.4 SUN PHY standard has adopted FSK modulation that focuses on low complexity and low power consumption.
 - FSK uses larger bandwidth compare to some other modulation schemes.
 - BER performance of FSK in AWGN channel is worse compare to some other modulation schemes.
- NG-SUN PHY requires a new modulation scheme that can improve system performance over the conventional FSK modulation.
 - Propose the position based FSK(P-FSK) modulation that generates 4dimensional orthogonal signals while the data rate and signal bandwidth intact.
 - Combine 2-FSK(2-dimensional orthogonal signals in frequency domain) and 2-level PPM(2-dimensional orthogonal signals in time domain)
 - P-FSK modulation enables to decrease the SNR per bit required to achieve a target bit error rate on the minimum increase in complexity.

Conventional FSK Modulation

- FSK modulation has been used for low-power communication systems because of its simple structure of modulator and demodulator.
 - Its constant envelope enables to avoid the use of high-linearity power amplifier (PA) which is typically the most power-hungry building block at the transmitter.
 - The continuous waveform of FSK signal entails inevitable transmission power consumption, especially when considering the low date rate system.
- The kth waveform for a bit stream b_k∈{0.1} coming into an FSK transmitter with two equal-energy orthogonal signals is represented as

$$S_k^{FSK}(t) = \sqrt{\frac{2Eb}{T_s}} p(t - kT_s) \cos[2\pi f_c + b_k \Delta f]$$

where, p(t) is a rectangular pulse with width T_s equivalent to a symbol duration,

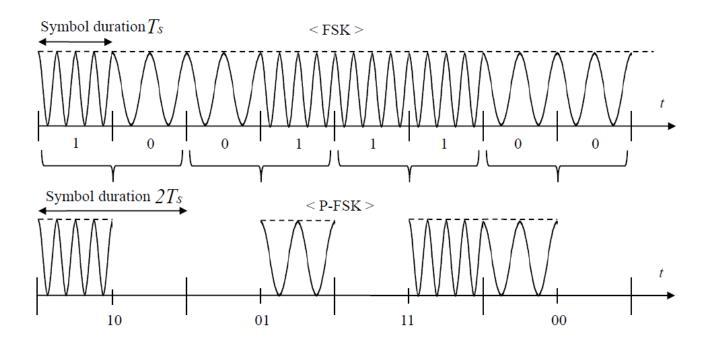
- E_b is an energy per bit,
- f_c is a carrier frequency,
- Δf is a frequency deviation

Concept of P-FSK Modulation

- Modulation using higher-dimension orthogonal signals reduce the SNR per bit required to achieve a target probability of a bit error.
 - High-level FSK is typically used to increase the number of dimension in the frequency domain.
 - The higher-level FSK occupies wider signal bandwidth
 - Difficult to assign the enough number of radio channels for simultaneously operating high -level FSK system in a given frequency band.
 - Higher-level FSK systems require much more complex receiver architectures to distinguish the increased number of frequencies.
- P-FSK modulation scheme can generate 4-dimension orthogonal signal without bandwidth expansion and significant increase in complexity
 - P-FSK modulation scheme combines 2-ary PPM and 2-level FSK
 - Provementation of the second signals (freq. domain)
 - ☞ 2-ary PPM : 2-dimension orthogonal signals (time domain)

Concept of P-FSK Modulation - Continued

- Encodes two bits by transmitting a frequency-modulated signal in one of two possible positions (also known as time-shifts).
 - 4-dimension orthogonal signaling
 - ☞ 4 waveforms that indicate "00","01","10", "11"



Concept of P-FSK Modulation - Continued

• The proposed P-FSK starts with grouping two incoming bits $b_n = [b_n^0, b_n^1]$ for which the waveform during nth group symbol is expressed as

$$S_k^{P-FSK}(t) = \sqrt{\frac{2Es}{T_s}} \operatorname{G}(b_n^0, t) \cos[2\pi(f_c + b_n^1 \Delta f)t]$$

where, E_s is an energy per symbol,

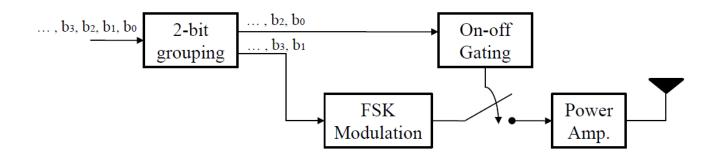
 $G(b_n^0, t)$ is a gating function that determines the position of FSK-modulated signal and is given by

$$G(b_n^0, t) = p(t - n2T_s - b_n^0 T_s)$$

 This is conveyed by the conventional FSK-modulated signals and is modulated by the position.

P-FSK Transmitter

- Two bits are grouped together to be fed into the FSK modulator and on-off gating device to finally yield a P-FSK modulated waveform
 - A 2-bit group indicates logical
 - The on-off gating device is the only required hardware added to the conventional FSK transmitter
 - F Its implementation overhead is negligible.



b₁: conveyed by the conventional FSK-modulated signal b₀: modulated by the position.

P-FSK Receiver

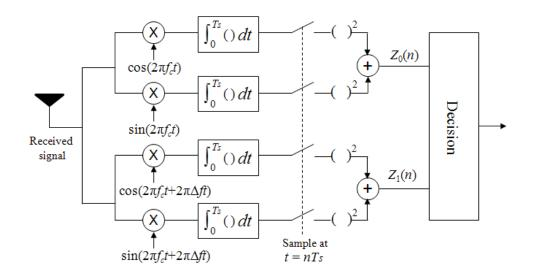
• Coherent receiver

- For 4-dimension orthogonal signals of the P-FSK scheme,
 - Correlator based Receiver : The optimal coherent receiver selects the signal resulting in the largest cross-correlation between the received signal and each of 4 possible transmitted signals, or
 - Matched filter based receiver : The received signal can be passed through a bank of 4 filters matched to the possible transmitted signals and sampled at $t=2T_s$, the end of the symbol interval.
- The coherent demodulation in the correlator based or matched filter based receiver needs a phase-locked loop (PLL) to track the phase of the carrier.
 It is complex and expensive.
- Consequently, non-coherent demodulation and detection for orthogonal signals(FSK and PPM), have received much attention since the carrier phase irrelevant decision leads to low-power and low-complexity receiver

Proposed P-FSK Receiver - Continued

• Non-Coherent receiver(1)

- The receiver for the proposed P-FSK can be further simplified by employing the conventional non-coherent FSK receiver structure
 - Same as the conventional FSK non-coherent receiver
 - **Position bit recovery** : Collect the squared envelops during two times interval and compare the energy



• Non-Coherent receiver(2)

- At the correlator outputs, obtain the squared envelopes $Z_0(n)$ and $Z_1(n)$, at sampling time $\,t=nT_s\,$
 - For the conventional FSK receiver, comparing with the decision threshold 0 accomplishes non-coherent detection process of the nth transmitted symbol
 - For our P-FSK demodulation, collect the squared envelopes during two times intervals to obtain $\{Z_0(2n), Z_1(2n)\}$ and $\{Z_0(2n+1), Z_1(2n+1)\}$
- First, recover the position bit by comparing the energy between two time slots, where the energy at each time interval is defined as:

 $\Delta Z(2n) \coloneqq Z_0(2n) + Z_1(2n)$

$$\Delta Z(2n+1) \coloneqq Z_0(2n+1) + Z_1(2n+1)$$

- Then, comparing with the $\Delta Z(n) \coloneqq \Delta Z(2n) - \Delta Z(2n)$ with the decision threshold 0 gives the position bit as follows;

$$\boldsymbol{b_n^0} = \begin{cases} 0, & \text{if } \Delta Z(n) \ge 0\\ 1, & \text{if } \Delta Z(n) < 0 \end{cases}$$

Proposed P-FSK Receiver - Continued

• Non-Coherent receiver(3)

- Once the position bit is determined, the next step is to draw the frequencymodulated bit b_n^1 by the exact same process of FSK demodulation
 - The squared envelopes are selected and calculated based on restored position bit b_n^0 as:

$$\begin{cases} Z_0(2n) - Z_1(2n), & \text{if } \boldsymbol{b_n^0} = 0 \\ Z_0(2n+1) - Z_1 + 1, & \text{if } \boldsymbol{b_n^0} = 1 \end{cases}$$

Consequently, comparing with the decision threshold 0 finalizes our noncoherent P-FSK demodulation

Theoretical BER Performance

- Evaluate the probability of a bit error for the conventional FSK and the proposed P-FSK, assuming the coherent receiver.
 - The probability of error for 2-level FSK signal is presented as follows

$$P_b^{FSK} = Q\left(\sqrt{\frac{E_b}{N_0}}\right)$$

- P-FSK transmits one of 4-dimension orthogonal signals for 2-bit transmission which is equivalent to the general M-ary orthogonal modulation with M=4.
 - As a result, the probability of a bit error for the P-FSK scheme is same as the case of 4-level FSK and it is derived as:

$$P_b^{P-FSK} \le 2 \operatorname{Q}\left(\sqrt{\frac{E_s}{N_0}}\right) = 2 \operatorname{Q}\left(\sqrt{\frac{2E_b}{N_0}}\right)$$

where $E_s = 2E_b$ since the P-FSK signal contains two bits.

Theoretical BER Performance - Continued

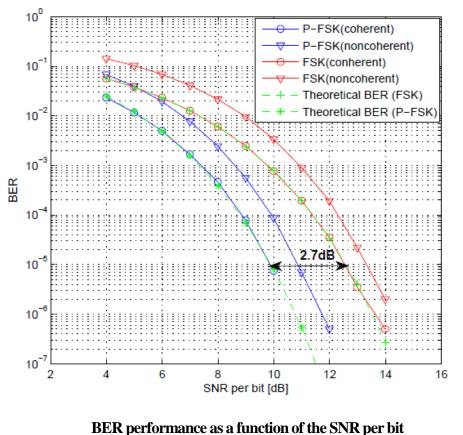
- P-FSK scheme with 4-dimension orthogonal signaling renders better performance than the conventional FSK by approximately 2.7dB SNR gain at BER 10⁻⁵.
 - In other words, our P-FSK system keeping the same SNR per bit (E_b/N_0) with the conventional FSK system can lower the probability of a bit error at the receiver or extend the communication range.
- Leveraging this 2.7 dB gain for power-saving transmission in NG-SUN's battery-powered endpoint devices is very attractive.
 - Higher dimension orthogonal signaling enhances the BER performance
 - It reduces the SNR per bit required to achieve a target BER
 - It leads to the reduced transmission power.

Performance Simulation

- To verify the performance of the proposed P-FSK scheme, simulations were conducted
 - For experiments, For a NG-SUN packet,
 - FSK-modulated preamble sequence of multiple '01010101's
 - P-FSK modulated payload with length 127 bytes that contains information bits
 - Assuming that the clock recovery loop at the receiver can successfully perform synchronization during the preamble period,
 - Here focus on the BER performance rather than the synchronization performance.
 - The bit rate is 1/Ts=40KHz and the frequency deviation is $\Delta f = 40$ KHz
 - The typical urban 6-ray model with COST 207 is used for NG-SUN multipath channel, where the delay spreads up to 5 μs .

Simulation Results

• Both coherent and non-coherent demodulation are considered for FSK and P-FSK schemes



- P-FSK with coherent demodulator outperforms the conventional FSK by 2.7dB at BER in AWGN channel, which is the identical result of the theoretical BERs
- Non-coherent demodulation of
 FSK and P-FSK exhibits roughly 1
 dB performance degradation
 compared with the optimal
 coherent demodulation.
- The BER performance in multipath channel shows 2dB degradation compared with AWGN case.

Conclusion

- IEEE 802.15.4 SUN PHY standard has adopted FSK modulation that focuses on low complexity and low power consumption.
 - FSK uses larger bandwidth compare to some other modulation schemes.
 - BER performance of FSK in AWGN channel is worse compare to some other modulation schemes.
- Propose to generate the P-FSK modulation scheme that generates 4dimensional orthogonal signal by combining FSK and PPM while the data rate and signal bandwidth intact.
 - The resulting position-based P-FSK modulation enables to decrease the SNR per bit required to achieve a target bit error rate on the minimum increase in complexity.
 - Relying on judiciously designed 4-dimension orthogonal signals as the combination of FSK and PPM, the resulting P-FSK scheme can save 2.7 dB transmission power at the receiver, which makes it attractive for NG-SUN PHY.

Reference

 Mi-Kyung Oh, Sangsung Choi, and Young-Hyoun Kwon, Position-Based FSK Scheme Toward Power-Saving Transmission in LECIM Networks, IEEE Communications Letters, Vol. 16, No. 2, February 2012

Thanks for Listening ! Q&A