<Nov 2008>

#### **Project: IEEE P802.15 Working Group for Wireless Personal Area Networks (WPANs)**

Submission Title: [Color Multiplex Coding for VLC]

Date Submitted: [07 Nov, 2008]

Source: [Atsuya Yokoi] Company [Samaung Yokohama Research Institute]

Address [2-7, Sugasawa-cho, Tsurumi-ku, Yokohama-shi, Kanagawa, 230-0027 Japan]

Voice:[+81-45-510-4240], FAX: [+81-45-510-3339], E-Mail:[atsuya.yokoi@samsung.com]

**Re:** []

**Abstract:** [The introduction of the Color Multiplex Coding (CMC) for VLC and its evaluation results. The BER performances are showed by simulation and experiment.]

**Purpose:** [Contribution to IEEE 802.15 SG-VLC]

**Notice:** This document has been prepared to assist the IEEE P802.15. It is offered as a basis for discussion and is not binding on the contributing individual(s) or organization(s). The material in this document is subject to change in form and content after further study. The contributor(s) reserve(s) the right to add, amend or withdraw material contained herein.

**Release:** The contributor acknowledges and accepts that this contribution becomes the property of IEEE and may be made publicly available by P802.15.

# Color Multiplex Coding for VLC

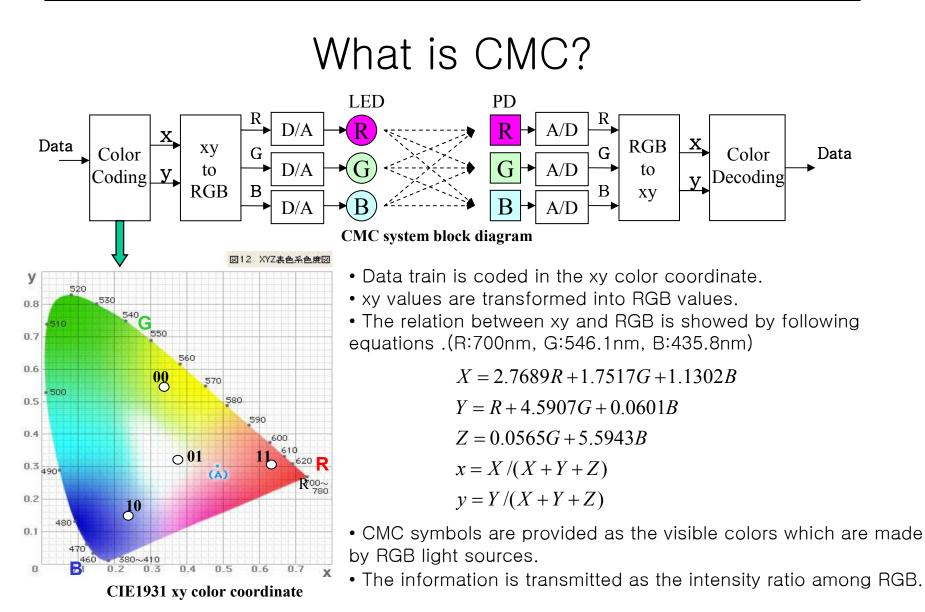
### 2008.11.13 Atsuya Yokoi Samsung Yokohama Research Institute

## Contents

- Introduction
- What is CMC?
- Why CMC?
- CMC performance
  - Simulation Results
  - Experiment Results
- Conclusion

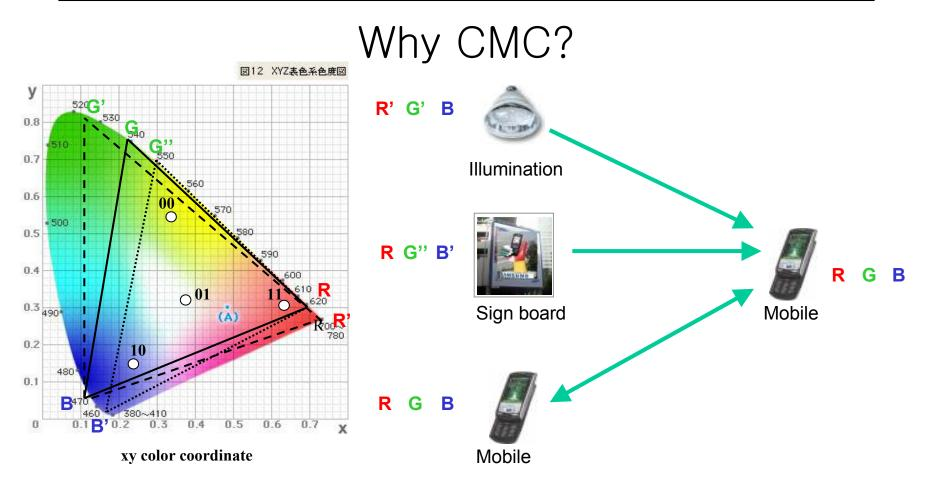
## Introduction

- WDM (Wave Length Multiplex) is a good scheme for realizing high speed transmissions.
- But the wave length and number have to be selected carefully, because those decide light devices (LED,PD) and the performance of VLC systems.
- WDM system depends on the light devices strongly.
- CMC (Color Multiplex Coding) is a new modulation scheme which we propose.
- It doesn't depend on the wave length and number directly.
- It can be expected better flexibility for VLC system than WDM.



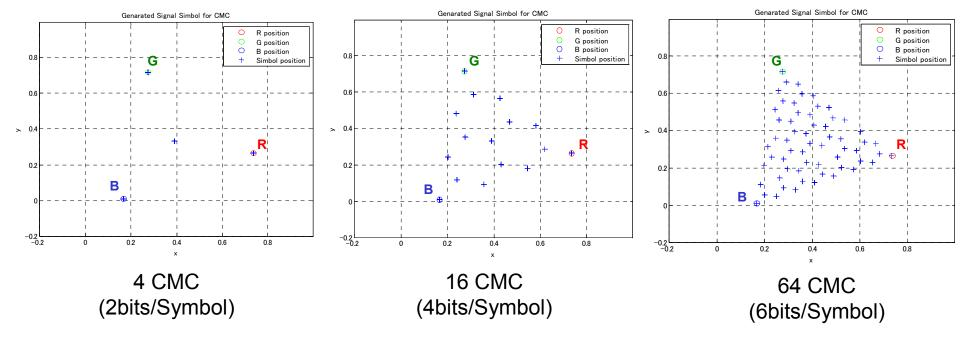
## Why CMC?

- WDM
  - Transmit data is distributed to RGB channels.
  - The channels are decided by the wave length and number.
  - Same wave length sources and detectors are required.
  - System flexibility is lower.
- CMC
  - Transmit data is allocated in the color coordinate plane.
  - The channels are decided by the color coordinate.
  - It doesn't depend on the wave length and number directly.
  - System flexibility is higher.



- Light source spectrum are different among the various devices.
- CMC symbols are produced by several light sources according to the color coordinate.
- CMC symbols can be reproduced by different light sensors.
- CMC guarantees the connectivity each device with xy color coordinate.
- CMC is better for VLC standardization with considering the connectivity among the different devices.

### CMC simulation

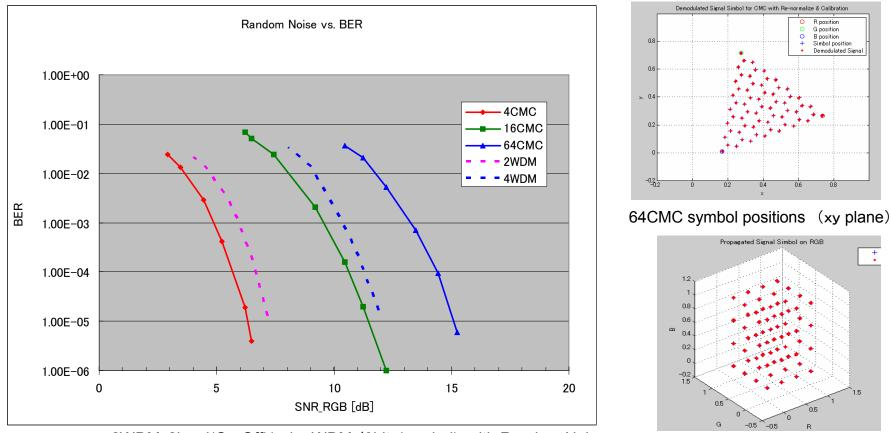


Symbol position in xy color coordinate for CMC performance evaluation

• Those symbol positions were decided for having same distance from adjacent symbols.

4CMC:4points Color Multiplex Coding (2bits/symbol) 16CMC:16points Color Multiplex Coding (4bits/symbol) 64CMC:64points Color Multiplex Coding (6bits/symbol)

### BER performance with random noise

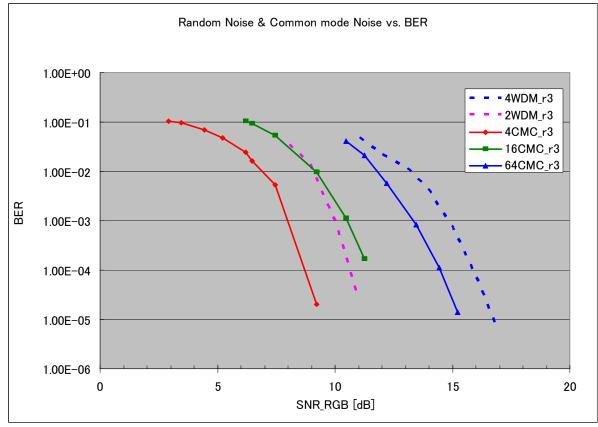


2WDM:2level(On-Off)/color WDM (3bits/symbol) with Random Noise 4WDM:4level/color WDM (6bits/symbol) with Random Noise

4WDM symbol positions (RGB space)

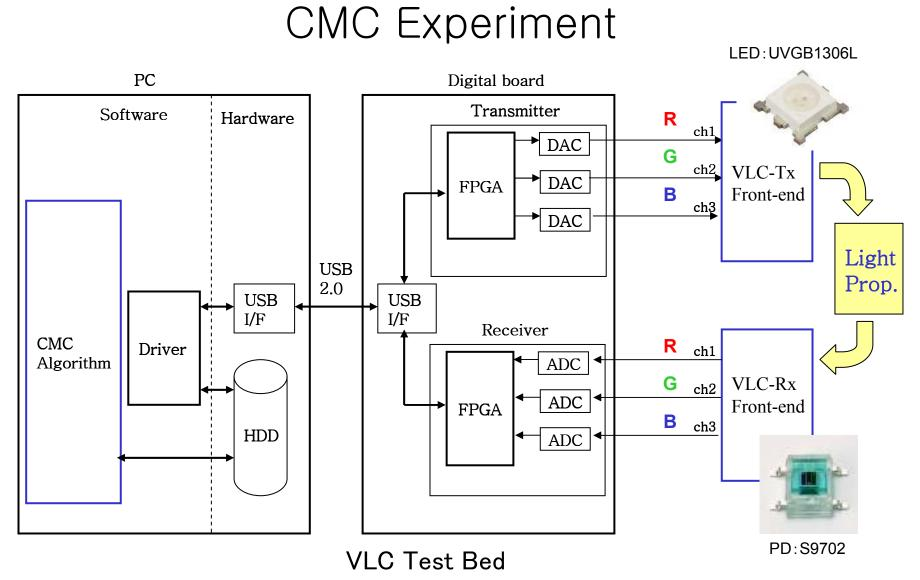
- 64CMC and 4WDM have same ability for transmitting speed ratio (6bits/symbol).
- CMC has 3dB lower BER performance in the random noise environment.

### BER performance with common mode noise



64CMC\_r3:64points CMC(6bits/symbol) with Random Noise & +3dB Common mode Noise 4WDM\_r3:4level/color WDM (6bits/symbol) with Random Noise & +3dB Common mode Noise

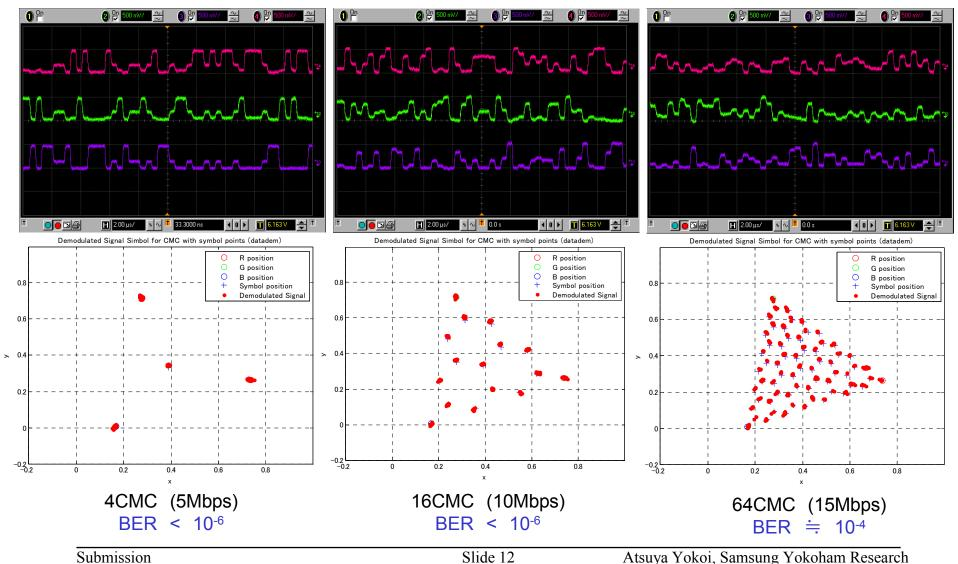
- 64CMC and 4WDM have same ability for transmitting speed ration.
- CMC has 1.5dB higher BER performance in the common mode noise environment.



#### \_\_\_\_\_

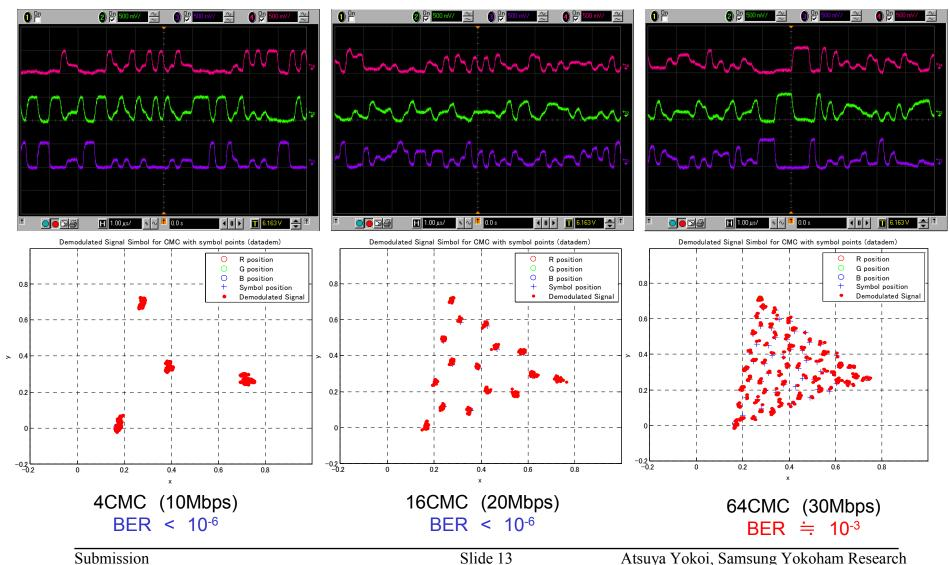
Institute

### Experimental Results (2.5MHz/Symbol)

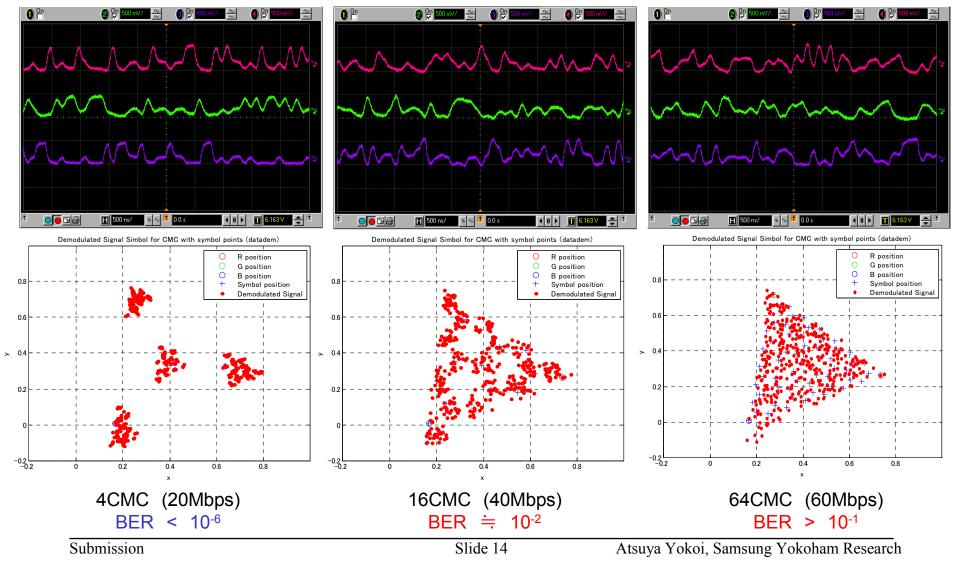


Institute

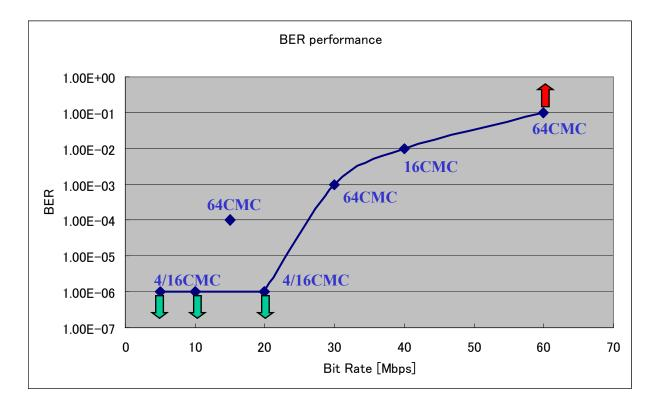
### Experimental Results (5MHz/Symbol)



### Experimental Results (10MHz/Symbol)



### Experimental Results



4CMC:4points Color Multiplex Coding (2bits/symbol) 16CMC:16points Color Multiplex Coding (4bits/symbol) 64CMC:64points Color Multiplex Coding (6bits/symbol)

### Conclusion

We proposed CMC as a new modulation scheme.

CMC can provide more flexible VLC system than WDM.

CMC has better performance than WDM in some case.

■ We confirmed 20Mbps transmission on 16CMC.

We can expect higher transmission speed by using the device (LED, PD) which has wider frequency band.

# Thank you for your attention!