## P802.1Qcz Congestion Isolation

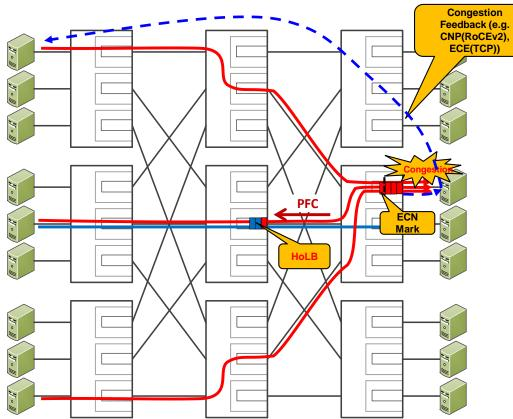
IEEE 802 / IETF Workshop on Data Center Networking Bangkok November 2018

Paul Congdon (Huawei/Tallac)

## The Case for Low-latency, Lossless, Large-Scale DCNs

- More and more latency-sensitive applications are being deployed in data centers
  - Distributed Storage
  - AI / Deep Learning
  - Cloud HPC
  - High-Frequency Trading
- RDMA is operating at larger scales thanks to RoCEv2
  - Chuanxiong Guo, et. al., Microsoft, "RDMA over Commodity Ethernet at Scale", SIGCOMM 2016
  - Y Zhu, H Eran, et. al., Microsoft, Mellanox, "Congestion control for large-scale RDMA deployments", SIGCOMM 2015
  - Radhika Mittal, et. al., UC Berkeley, Google, "TIMELY: RTT-based Congestion Control for the Datacenter", SIGCOMM 2015
- The scale of Data Center Networks continues to grow
  - Larger, faster clusters are better than more smaller size clusters
  - Server growth continues at 25% 30% putting pressure on cluster sizes and networking costs

### Lossless DCN state-of-the-art

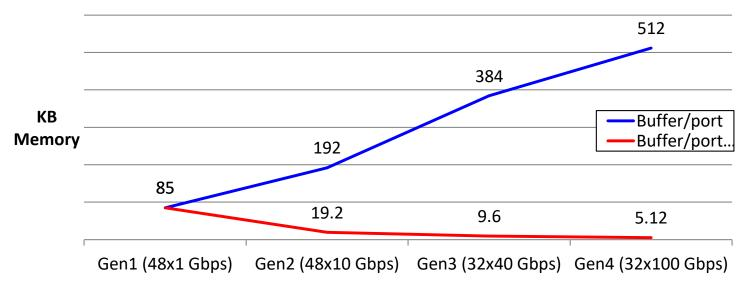


Congested Flow Victim Flow ECN Control Loop

- DCNs are primarily L3 CLOS networks
- ECN is used for end-to-end congestion control
- Congestion feedback can be protocol and application specific
- PFC used as a last resort to ensure lossless environment, or not at all in low-loss environments.
- Traffic classes for PFC are mapped using DSCP as opposed to VLAN tags

## Challenges going forward

- Scaling the high-performance data center
  - More hops => more congestion points
  - Faster links => more data in flight
- Switch buffer growth is not keeping up



KB of Packet Buffer by Commodity Switch Architecture

Source: "Congestion Control for High-speed Extremely Shallow-buffered Datacenter Networks". In Proceedings of APNet'17, Hong Kong, China, August 03-04, 2017, <u>https://doi.org/10.1145/3106989.3107003</u>

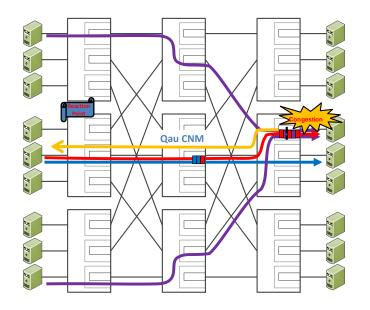
### Existing 802.1 Congestion Management Tools

802.1Qbb - Priority-based Flow Control

#### Concerns with over-use

- Head-of-Line blocking
- Congestion spreading
- Buffer Bloat, increasing latency
- Increased jitter reducing throughput
- Deadlocks with some implementations

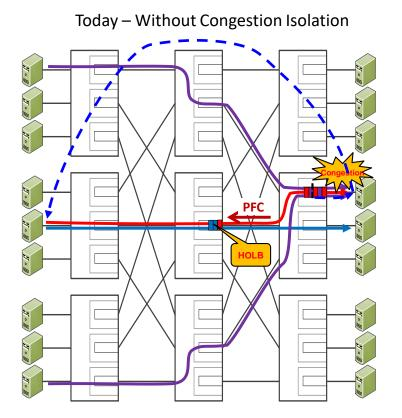
802.1Qau - Congestion Notification

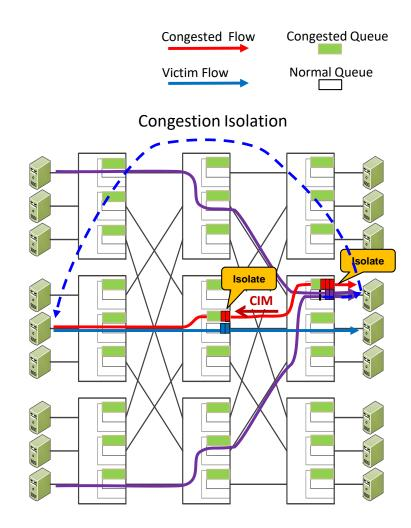


#### Concerns with deployment

- Layer-2 end-to-end congestion control
- NIC based rate-limiters (Reaction Points)
- Designed for non-IP based protocols
  - □ FCoE
  - RoCE v1

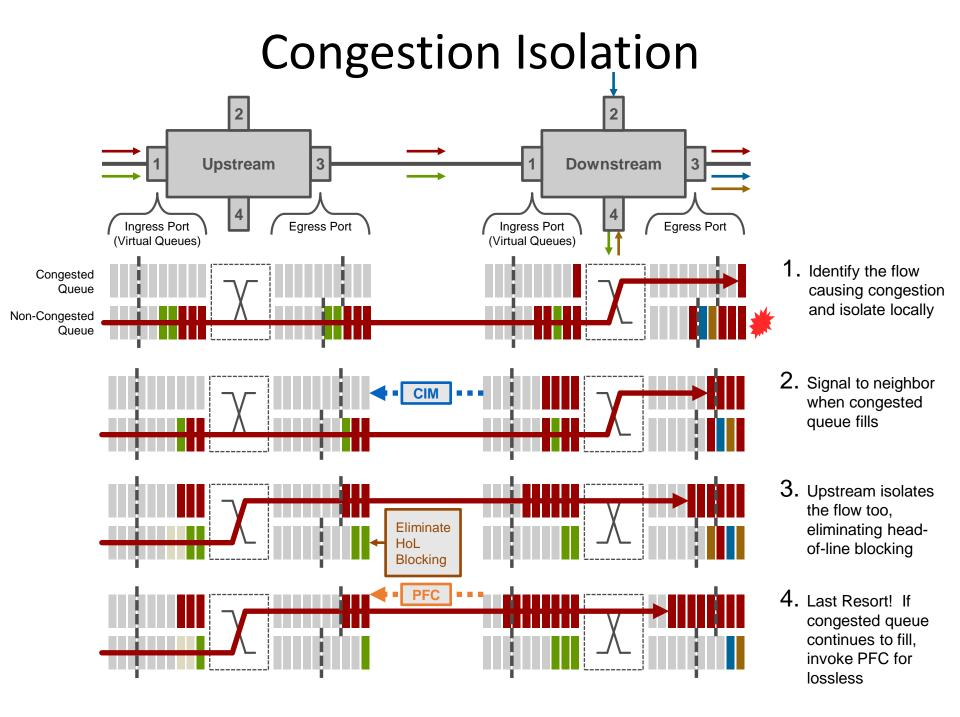
## **Congestion Isolation at a High Level**



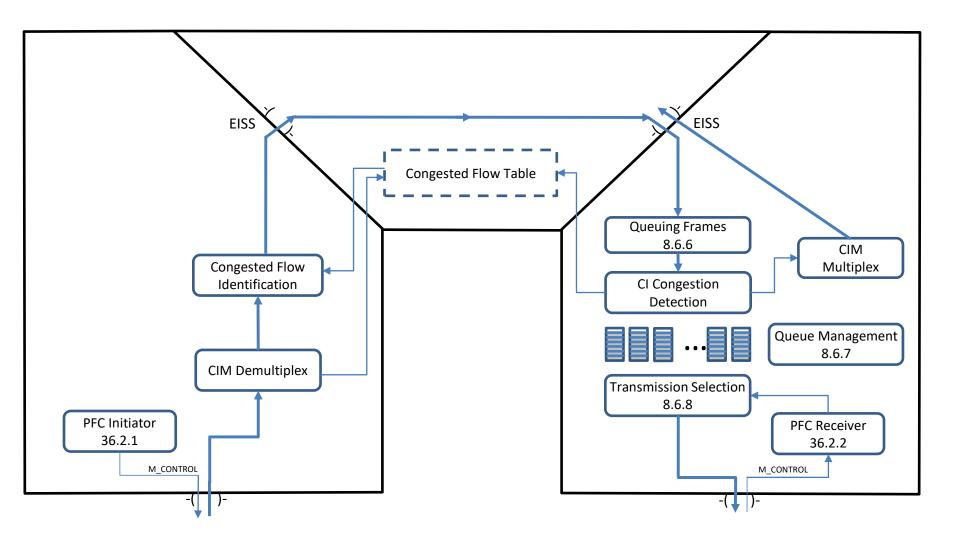


## P802.1Qcz – Congestion Isolation -Goals

- Work in conjunction with higher-layer end-to-end congestion control (ECN, BBR, etc)
- Support larger, faster data centers (Low-Latency, High-Throughput)
- Support lossless and low-loss environments
- Improve performance of TCP and UDP based flows
- Reduce pressure on switch buffer growth
- Reduce the frequency of relying on PFC for a lossless environment
- Eliminate or significantly reduce HOLB caused by over-use of PFC



### **Proposed Reference Diagram**

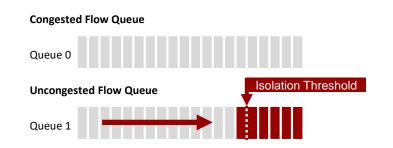


## **Congestion Isolation Critical Processes**

- 1. Detecting flows causing congestion
- 2. Creating flows in the congested flow table
- 3. Signaling congested flow identify to neighbors
- 4. Isolating congested flows without ordering issues
- 5. Interaction with PFC generation
- 6. Detecting when congested flows are no longer congested
- 7. Signaling congested to non-congested flow transitions to neighbors
- 8. Un-isolating previously congested flows without ordering issues

## **Detecting Flows that Cause Congestion**

- Expect to not to specify a new mechanism
  - Reference existing Quantized Congestion
    Notification (QCN) sampling approach (Clause 30.2.1)
  - Reference IETF standards/recommendations?
  - Allow implementation flexibility



## Creating flows in the congested flow table

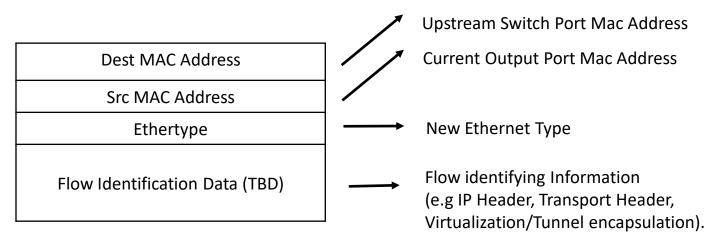
- Should only be required to register congested flows
- A flow is a traditional 5-tuple
- No failure if flow table is full
- May be useful to know how many and when CIMs were generated

Src IP	Dest IP	Protocol	Src Port	Dest Port	Packet Counter	Last Active Time	
10.136.159.100	10.136.169.100	17	3245	4791	100	0x4a32fa32	
							•••
10.120.31.21	10.120.34.21	6	2345	80	20	0x4a33231f	
10.189.32.20	10.189.31.21	6	23	81	1022	0x4a3323f4	

#### **Congested Flow Table**

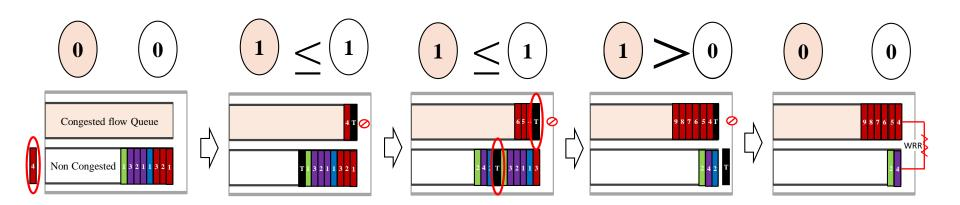
# Signaling congested flow identify to neighbors

- Neighbor needs enough information to identify the same flow
  - First n-bytes of frame or explicit packet fields?
  - Leverage QCN format for Congestion Notification Message
- No adverse effects of single packet loss
- No requirement to identify flows within virtualization overlay encapsulation
- Mandatory or optional functionality?



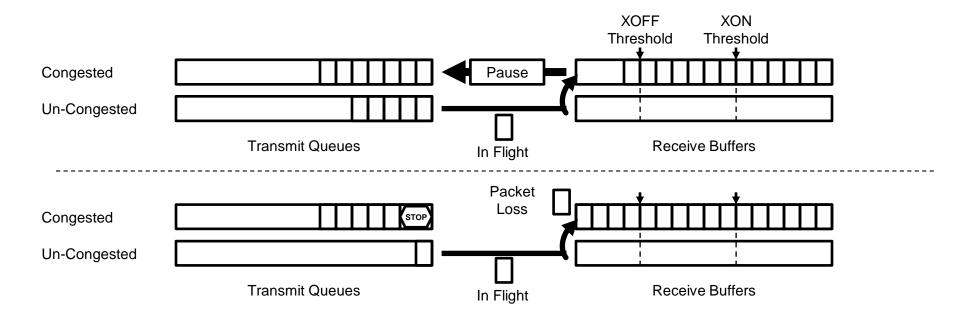
# Isolating congested flows without ordering issues

- Conformance will be specified as "externally observable behavior"
- Potential example approach as an informative Annex



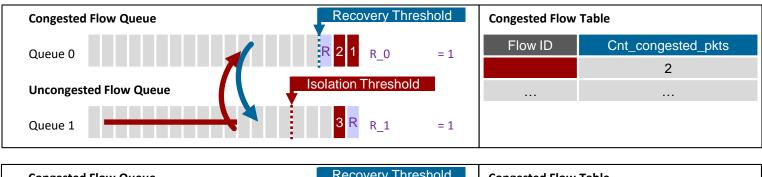
## Interaction with PFC generation

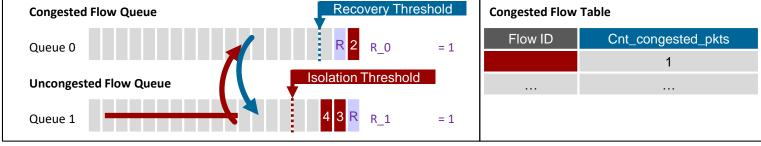
- Priority-based Flow Control (PFC) is required for fully 'lossless' mode of operation
- The goal is, that if needed, PFC should be issued primarily on the congested traffic class. However...
  - Due to CIM signaling delays, packets may exist in both un-congested and congested upstream traffic classes after isolation.
  - The downstream switch/router needs to 'know' which traffic class was used by an upstream switch - Solution is to use Priority tagged or VLAN tagged format



# Removing entries from congested flow table (a flow is no longer congested)

- Mechanisms are needed to free entries in the congested flow table
  - flush all entries egressing a port if the congested queue empties Obvious
  - Define a recovery threshold in the congested flow queue and maintain order through scheduling
  - Count packets of a flow in the congested flow queue Ideal, but maybe difficult to implement

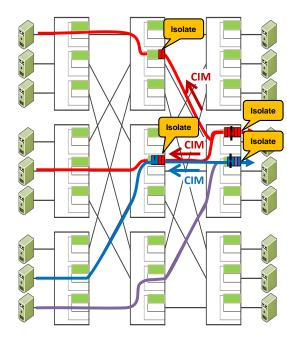




## Signaling congested to non-congested transitions to neighbors

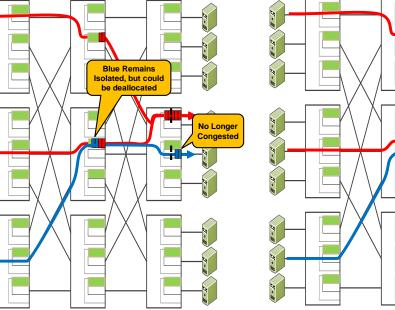
- Flows may remain congested upstream longer than necessary
- No natural mechanism to generate multiple messages

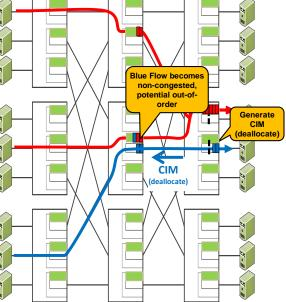
Two congested egress queues



#### Congested subsides on one

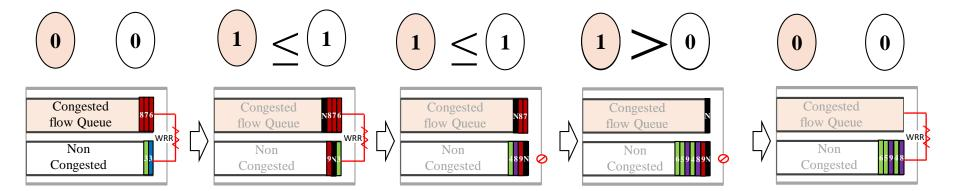
Inform neighbor





## Un-isolating previously congested flows without ordering issues

- Specify externally observable behavior, not implementation details
- Similar mechanism when isolating a flow, but in reverse



## Simulation Results

#### • Environment

- 2 Tier CLOS: 1152 servers, 72 switches, 100GbE interface, 200ns of link latency
- RoCEv2 data-mining workload with persistent incast and mixed many-tomany flows

#### • Preliminary Results

- Lossless environment with PFC Reduction in Flow Completion Times
  - 63% (Mice), 23% (Elephants), 38% (Average)
- Lossless with PFC Reduction in Pause Frame Counts
  - 84% (switch model dependent)
- Lossy environment without PFC Reduction in Overall Packet Loss Rate
  - 66%

### • Details available at:

- <u>http://www.ieee802.org/1/files/public/docs2017/new-dcb-shen-congestion-isolation-simulation-1117-v00.pdf</u>
- <u>http://www.ieee802.org/1/files/public/docs2018/new-dcb-shen-congestion-isolation-simulation-0118-v01.pdf</u>
- <u>http://www.ieee802.org/1/files/public/docs2018/cz-shen-congestion-isolation-simulation-0318-v01.pdf</u>

## References

- P802.1Qcz project web-page
  - <u>https://1.ieee802.org/tsn/802-1qcz/</u>
- Useful Presentations
  - Objectives Discussion
    - <u>http://www.ieee802.org/1/files/public/docs2018/new-dcb-congdon-ci-objectives-0118-v02.pdf</u>
  - Technical overview of CI
    - <u>http://www.ieee802.org/1/files/public/docs2018/cz-congdon-congestion-isolation-review-0418-v1.pdf</u>
  - Simulation Results
    - <u>http://www.ieee802.org/1/files/public/docs2018/cz-sun-ci-simulation-update-0518-v01.pdf</u>
  - Possible changes to 802.1Q
    - <u>http://www.ieee802.org/1/files/public/docs2018/cz-congdon-ci-Q-changes-0618-v1.pdf</u>