Protected by copyright, including for uses related to text and data mining



ORIGINAL ARTICLE

CONSTANCES: a general prospective populationbased cohort for occupational and environmental epidemiology: cohort profile

Marcel Goldberg, ^{1,2} Matthieu Carton, ¹ Alexis Descatha, ^{1,3} Annette Leclerc, ¹ Yves Roquelaure, ⁴ Gaëlle Santin, ¹ Marie Zins, ^{1,2} the CONSTANCES team

¹Population-based Epidemiological Cohorts Unit, INSERM UMS 11, Villejuif, France

²Paris Descartes University, Paris, France ³Occupational Health Unit, Raymond Poincaré Hospital, Garches, France

⁴LEEST, Medical School, Angers University, Angers, France

Correspondence to

Professor Marcel Goldberg, INSERM UMS 11, Populationbased Epidemiological Cohorts Unit, 16 avenue Paul Vaillant Couturier, Villejuif F-94807, France;

marcel.goldberg@inserm.fr

Received 16 March 2016 Revised 12 September 2016 Accepted 16 September 2016 Published Online First 24 November 2016

ABSTRACT

Why the cohort was set up? CONSTANCES is a general-purpose cohort with a focus on occupational and environmental factors.

Cohort participants CONSTANCES was designed as a randomly selected sample of French adults aged 18–69 years at inception; 200 000 participants will be included.

Data collection phases At enrolment, the participants are invited to complete questionnaires and to attend a health screening centre (HSC) for a health examination. A biobank will be set up. The follow-up includes an yearly self-administered questionnaire, a periodic visit to an HSC and linkage to social and national health administrative databases.

Main types of data collected Data collected for participants include social and demographic characteristics, socioeconomic status, life events and behaviours. Regarding occupational and environmental factors, a wealth of data on organisational, chemical, biological, biomechanical and psychosocial lifelong exposure, as well as residential characteristics, are collected at enrolment and during follow-up. The health data cover a wide spectrum: self-reported health scales, reported prevalent and incident diseases, long-term chronic diseases and hospitalisations, sick-leaves, handicaps, limitations, disabilities and injuries, healthcare usage and services provided, and causes of death.

Control of selection effects To take into account non-participation and attrition, a random cohort of non-participants was set up and will be followed through the same national databases as participants.

Data access Inclusions begun at the end of 2012 and more than 110 000 participants were already included by September 2016. Several projects on occupational and environmental risks already applied to a public call for nested research projects.

WHY THE COHORT WAS SET UP?

There is a long record of use of cohorts for studying diseases induced by occupational factors. Starting in the 50s for investigating cancer risks among workers of specific trades, the historical cohort study is still the gold standard when it comes to assessing the possible carcinogenicity to humans of workplace exposures. Since then, the use of cohorts has expanded to the study of many other occupational diseases and health conditions.

What this paper adds

- Historical cohort studies have been instrumental in the identification of numerous occupational hazards but have some limitations.
- ► There is a need for prospective population-based cohort for studying diseases induced by occupational and environmental exposures.
- ► The CONSTANCES population-based cohort is composed of a randomly selected sample of the French adult population and collects prospectively a variety of chemical, physical and biological agents, postural, mechanical and organisational constraints and stress at work as well as numerous health-related data.
- ► Thanks to the geocoding of residential addresses CONSTANCES allows for the study of environmental and contextual factors.

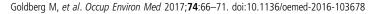
During the past 50 years, prospective occupational cohort studies have been the cornerstone of investigation for outcomes such as asthma, chronic bronchitis, carpal tunnel syndrome, myocardial infarction or hearing loss.² Alternatively, if the factors of exposure are frequent, a general prospective population-based cohort may be drawn from a well-defined population. Some general prospective population-based cohorts were specifically designed to study occupationally induced diseases, ^{3–5} while others had a larger scope but also included the collection of occupational factors. ^{6–14} CONSTANCES was also designed to cover a large scope of topics, with a special focus on occupational and environmental factors.

CONSTANCES is a large prospective populationbased cohort designed as a research infrastructure relying on the experience of the GAZEL cohort conducted by our group which is currently supporting more than 80 different nested research projects, including many occupational and environmental studies. ^{14–16}

CONSTANCES should contribute to the study of effects of occupational and environmental factors on cancer, ¹⁷ to the short-term and long-term effects of biomechanical and psychosocial factors on musculoskeletal disorders. ¹⁸ Exposure to



To cite: Goldberg M, Carton M, Descatha A, et al. Occup Environ Med 2017;**74**:66–71.



Protected by copyright, including for uses related to text

chemicals may induce chronic respiratory diseases, 19 neurodegenerative diseases and impact on cognitive functioning.20 Psychosocial factors at work may induce cardiovascular diseases, ²¹ and mental health disorders. ²² Owing to the economic context, new employment patterns and risks in young populations as well as workability in the early old age and other determinants of early exit from the labour force are an important concern,²³ albeit working conditions and occupational exposures are major determinants of premature ageing. 24-26 While working conditions may lead to impairments and disease, loss of work can also be deleterious for health, and many studies have investigated how unemployment influences mental and physical health and health-related behaviours, ²⁷ and how health may influence the risk of becoming unemployed.²⁸ CONSTANCES was designed as a large random sample of the French adult population, it will also provide descriptive information on the health of the French population.

WHO IS IN THE COHORT?

The general design of CONSTANCES has been detailed elsewhere;²⁹ ³⁰ here we summarise the main characteristics of the cohort participants.

We plan to gradually enrol 200 000 participants aged 18–69 years at inception in 22 selected health screening centres (HSCs) located in 20 'départements' in the principal regions of France. For practical reasons, the source population of CONSTANCES is restricted to persons living in one of the 20 CONSTANCES 'départements' and affiliated to the National Health Insurance Fund, that is, salaried workers, whether they are professionally active, unemployed or retired and their family (more than 85% of the French population), thus excluding agricultural and self-employed workers.

Eligible persons are selected from the national social security database, which includes all persons living in France, according to a random sampling scheme stratified on age, gender, socioeconomic status (SES) and region of France in order to be representative of the source population. They receive at home an invitation and those who volunteer receive questionnaires to complete and attend a HSC for a health examination.

After a field pilot, the recruitment started in late 2012 and the cohort will be completed in 2018. Currently (September 2016), more than 112 000 participants are enrolled in the cohort, with a participation rate of 7.3%. The already available data showed that there was quite a diverse distribution of main socioeconomic variables, as shown in table 1.

Control of selection effects

To take into account selection effects due the voluntary participation, we draw a 'control cohort' from a random sample of 400 000 non-participants, that is, persons who were invited but did not participate, for whom we prospectively collect social and occupational, health and healthcare usage data from the same administrative databases as for the participants. Auxiliary data are known for the whole sample, and data from the other sources are only known for respondents.

Statistical analysis was conducted in two steps: (1) determination of the variables to be used to model the probability of response to the survey from the auxiliary data using logistic regression with the respondent as the dependent variable; (2) estimations of the prevalence of variables of interest after correction for the non-response by a reweighting technique where the final weight is equal to the product of the inverse probability of participation (original sampling weight) and a correction

Table 1 CONSTANCES cohort: main sociodemographic characteristics of the sample*

	Per cent	N
Age		
18–29	12.9	9291
30–39	16.8	12 036
40–49	22.0	15 796
50–59	23.5	16 898
60+	24.8	17 783
Gender		
Men	46.0	33 006
Women	54.0	38 798
Diploma		
No diploma or lower than high school	26.9	19 322
High school	17.2	12 329
College	24.0	17 245
University	28.8	20 673
Other diploma	1.2	892
Missing data	1.9	1343
Marital status		
Single (never married)	26.8	19 230
Married, civil partnerships	57.7	41 452
Divorced, separated	11.2	8071
Widower	2.1	1542
Missing data	2.1	1509

^{*}Data computerised and cleaned in June 2016 (n=71 804).

factor for non-participation. Details of the method are described elsewhere. 31

We checked whether our reweighting method yields improved prevalence estimates. As an example, figure 1 shows the estimates of the prevalence of intensive work (panel A) and of carrying heavy loads (panel B) among men according to age. Curves P1 correspond to the prevalence with only sampling weights, while curves P2 show the prevalence with sampling weights further adjusted on age, sex, socioeconomic status, geographic area and health and professional variables. Fully adjusted prevalence estimates were markedly amplified when health and professional variables were used, yielding more accurate estimates of the prevalence in the general population.

HOW HAVE PEOPLE BEEN FOLLOWED?

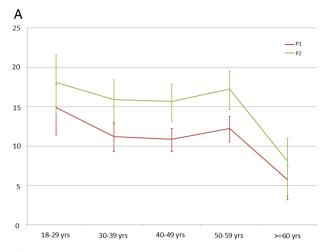
After enrolment, participants are followed-up by an annual self-administered questionnaire sent to their homes (paper or web-based) and they are invited for a new health examination every 5 years. The annual participation rate to the follow-up questionnaire of participants who were included from 2012 to 2014 was higher than 80%.

They are also followed up by annual linkage with national social and health administrative databases that permanently record data: the retirement pension database collects social and occupational data from employers' annual reports and from social welfare organisations; ³² the 'Système national d'information interrégimes de l'Assurance Maladie' (SNIIRAM), contains medical data about reimbursements, serious chronic diseases and hospital discharge records; ³³ the National Death Registry-CepiDc records the cause of death. ³⁴

WHAT HAS BEEN MEASURED?

The main data regularly collected include social and demographic characteristics, health-related behaviour, disease history,

Protected by copyright, including for uses related to text and data mining, A



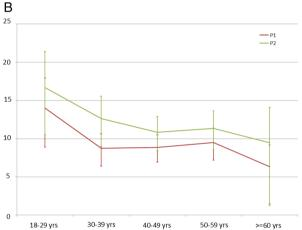


Figure 1 The estimates of the prevalence of intensive work (A) and of carrying heavy loads (B) among men according to age. P1: prevalence with sampling weights based only on the stratification variables. P2: prevalence with sampling weights adjusted on age, sex, socioeconomic status, geographic area and heath and professional variables from SNIIRAM and CNAV.

self-reported health scales, incident and prevalent diseases, sick leaves, impairments, limitations, disabilities, injuries and health-care usage and cause of death. In the HSC examination weight, height, waist-hip ratio, blood pressure, electrocardiogram, vision, hearing, lung function and laboratory tests are measured. For those aged 45 years and older cognitive and physical functioning tests are conducted by neuropsychologists. The collection of biological samples (blood and urine) from half of the cohort will start in 2017.

We placed particular focus on a multifaceted view on working conditions and occupational exposure, as well as environmental factors, using different sources. From the questionnaires we collect at inclusion and during follow-up data on current and lifelong occupational exposure to chemical, physical and biological agents, postural, mechanical and organisational constraints and stress at work (http://www.constances.fr/espace-scientifique/questionnaires.php).

Table 2 lists the main data on occupational exposures collected at inclusion, and table 3 presents the number of participants exposed or having been exposed in their professional career among the participants already included for which data are currently available.

Full job histories are collected at inclusion from a specific questionnaire: for each work episode of 6 months or more,

 Table 2
 Main occupational exposures collected from questionnaires

Lifelong career	Current job		
Organisational constraints	Profession		
Going to bed after midnight at least 50 days/ year	Employer		
Getting up before 05:00 at least 50 days/year	Job grading, qualification		
Not sleeping at night at least 50 days/year	Type of contract		
Daily work time of more than 10 hours at least 50 days/year	Working hours		
Working more than one in two Saturdays or two Sundays during the year	Size of the company		
Having <48 consecutive hours of rest per week	Travel time to work		
Repetitive and time-constrained job	Contact with the public		
Alternating times shift-based job	Rating of intensity of physical effort		
Exposure to noise	Standing, repeated actions		
Exposure to physically difficult work, carrying heavy loads	Kneeling, crouching and leaning		
Exposure to chemicals	Driving site machinery		
Exhaust fumes (excluding during the home to work trip)	Driving vehicles		
Solvents, diluents, degreasing agents, disinfectants	Handling, moving, bearing heavy loads difficult gestures		
Dust	Using vibrating tools		
Oil and grease (cutting fluids, engine oil, hydraulic oils, etc.)	Using computer monitor or control screen keyboard		
Fuel	Using data entry devices		
Other: pesticides fertilisers, glues or adhesives asbestos glass or rock wool insulating materials paint, varnish ink, stains, radiation artificial UV	Exposure to extreme temperatures		
Biological exposure	Working in the open air		
Infectious risk (microorganisms, viruses, contact with live or dead animals)	Effort-reward imbalance scale ³⁵		
UV, ultraviolet.			

participants are asked to detail starting and end dates, occupation, type of contract. These data are needed for the coding of jobs according to the international ISCO 1968, 36 and ISIC rev.2,³⁷ and the national PCS and NAF³⁸ French nomenclatures. More than 600 000 jobs held by the CONSTANCES participants are expected. Coded job histories allow for linkage with available job-exposure matrices (JEMs) developed by the Occupational Health Department of the National Institute for Health Surveillance in the Matgene project.³⁹ Available JEMs concern chlorinated solvents, fuels and petroleum solvents, asbestos, mineral wool fibres (glass, rock, slag), refractory ceramic fibres, dust flour, leather dust, respirable dust of free crystalline silica, respirable cement dust; other JEMs are under development (noise, biomechanical factors) and will be used when they become available. We also plan to use the CANJEM JEM, in the final stages of development in Montreal, including about 250 different occupational exposures. 40 Coding of occupational histories began in early 2016, and it is expected that linkage with the Matgene JEMs will be performed by the end of 2016 and later with CANJEM.

From the retirement pension database full job histories since the first job are also collected at enrolment and are prospectively updated each year during the follow-up. The following data are extracted for each job episode: employer, work periods, interruptions (for disease or accident, disability, maternity, military service, unemployment, retirement), salary, type of contract.

Table 3 Main lifelong occupational exposures among CONSTANCES participants*

	Men		Women	
	n	Per cent	n	Per cent
Repetitive and time-constrained job	3170	10.0	3220	8.7
Alternating times shift-based job	6275	19.9	5556	15.0
Noisy environment	9938	31.5	7986	21.5
Physically difficult work	8572	27.1	6709	18.1
Biological exposure, infectious risk	4269	13.5	9770	26.3
Exhaust gases†	4378	13.9	901	2.4
Solvents, diluents, degreasing agents‡	7258	23.0	3711	10.0
Fumes§	4599	14.6	826	2.2
Dust¶	9562	30.3	4594	12.4
Fuel**	3109	9.8	436	1.2
Other nuisances††	8935	28.3	4295	11.6

^{*} Crude prevalences among participants from data available in January 2016 (n=68 679).

Regarding environmental factors, residential addresses are collected and x/y geocoded. This is carried out prospectively from the enrolment of the participants; we are also currently collecting and geocoding all the addresses of the 10 years before enrolment. This allows for assessing the residential exposure of the participants to various parameters available at an ecological scale, such as maps of air pollution⁴¹ and climate, electromagnetic fields from powerlines or exposure to radiofrequency fields from mobile phone base stations and broadcast transmitters, water pollution or noise. Residential histories can also be used to study available contextual socioeconomic parameters, such as urbanisation, population density, collective equipment,³⁸ deprivation,⁴² or an index of accessibility to medical resources,⁴³ already used by several nested research projects in CONSTANCES.

DATA ACCESS

Every group in France or in other countries is entitled to apply to develop a nested project within CONSTANCES and to access to its database. Projects are evaluated twice a year by the CONSTANCES Scientific Committee on feasibility and scientific quality criteria. A Charter describes the rules that have been established for using the CONSTANCES infrastructure. The material needed for applying can be downloaded from the CONSTANCES website: http://www.constances.fr/index_EN.php#propose.

A call for proposals is open since 2014. More than 60 projects covering a wide range of topics were already proposed and approved by the Scientific Committee; the full list is available at: http://www.constances.fr/espace-scientifique/projets-valides.php.

WHAT HAS BEEN FOUND?

As the cohort is still young and not yet fully constituted, only preliminary cross-sectional findings, most of them not yet

published, are available. A first set of studies addressed the estimation of the prevalence of some conditions in the French population aged 30–69 years, using the reweighting method described above. The prevalence of overweight and obesity in France in 2013 was estimated: the prevalence of overweight was 41.0% and 25.3% in men and women respectively. The prevalence of obesity was 15.8% for men and 15.6% for women. The prevalence of abdominal obesity is higher with rates of 41.6% and 48.5% for men and women, respectively.

The estimation of airway obstruction (AO) prevalence showed that the prevalence of AO defined by forced expiratory volume in 1 s/forced vital capacity ratio <0.70 was 5.6 (men 7.7%, women 3.8%).

We also looked at the prevalence of musculoskeletal disorders in the working general population aged 30–69 years. The prevalence of persistent pain varied between 14% (elbows) and 35% (back) in women, 9% and 24% for men, respectively, for the same locations; prevalence of rachis pain in female workers was 35%, against 22% for executives and 35% and 25% among male workers, respectively.

Other cross-sectional studies were conducted. A study investigated the association between self-perceived diet and compliance with nutritional guidelines from the French National Nutrition and Health Program (PNNS); each additional point at the PNNS score increases perceived dietary balance (rated from 1 to 8) by 0.23 (0.22–0.24) men and women perceiving their diet as equally balanced. The participants who declared a limited consumption of snacks and ready-prepared meals also perceived their diet as more balanced.

We also looked at tobacco and electronic cigarette (EC) use in 2014 and the trajectories over 1 year follow-up showing that the use of EC is very rare among non-smokers, slightly more frequent among ex-smokers 1%), and mixed use is two times more frequent (2%). Prevalence is similar among men and women, and decreases with age among ex-smokers and mixed users. Frequency seems lower among employees and blue collar workers. Mixed users show the lowest prevalence of Very good-Good self-rated health and the highest prevalence of depression. There is a clear gradient in EC use according to the number of pack-years of tobacco smoking. The follow-up shows that no exclusive EC user had become a smoker 1 year later. 44

Another study examined the 'effect sizes' of different cognitive function determinants in 11711 participants 45-75-year-old; the Free and Cued Selective Reminding Test (FCSRT), Verbal Fluency Tasks, Digit Symbol Substitution Test (DSST) and Trail Making Test (TMT), parts A and B were measured and the effect size of sociodemographic (age, sex, education), lifestyle (alcohol, tobacco, physical activity), cardiovascular (diabetes, blood pressure) and psychological (depressive symptomatology) variables were computed as semipartial omega-squared coefficients (ω^2 ; part of variation of a neuropsychological score i.e, independently explained by a given variable). These set of variables explained from $R^2=10\%$ (semantic fluency) to $R^2=26\%$ (DSST) of the total variance. In all tests, sociodemographic variables accounted for the greatest part of the explained variance. Age explained from $\omega^2 = 0.5\%$ (semantic fluency) to $\omega^2 = 7.5\%$ (DSST) of the total score variance, gender from $\omega^2 = 5.2\%$ (FCSRT) to a negligible part (semantic fluency or TMT) and education from $\omega^2 = 7.2\%$ (DSST) to $\omega^2 = 1.4\%$ (TMT-A). Behavioural, cardiovascular and psychological variables influenced only slightly the cognitive test results (all $\omega^2 < 0.8\%$, most $\omega^2 < 0.1\%$).

Regarding occupational epidemiology, a preliminary study of our group using data from the field pilot described the

[†]Diesel engines, petrol engines.

[‡]Petrol, trichloroethylene, white spirit, cellulose diluent, formaldehyde, other.

[§]Welding, brazing or oxygen cutting fumes, plastic or rubber fumes, fumes generated by heating or burning other materials.

[¶]Dust from construction materials (cement dust, asbestos-cement dust, sand dust, no-slump concrete dust), metal dust (iron, cast iron or low-carbon steel dust, stainless steel dust, copper dust, dust from other metals), plastic or rubber dust, coal dust, wood dust, textile dust, other.

^{**}Diesel oil, petrol.

^{††}Pesticides, fertilisers, asbestos, glass wool or rock wool, other insulating materials, paint, varnish, ink, stains, other chemicals.

Current research projects on occupational and environmental epidemiology within CONSTANCES

Project title Affiliation of the PI Arduous working conditions and ageing INSERM-UVSQ Unit 11, Villejuif, France Surveillance, work organisation and employment LEEST, Angers University, France Development of a job-exposure matrix for biomechanical factors Division of General Medical Sciences, St. Louis, MO, USA Surveillance of chronic respiratory diseases in relation to work Occupational Health Department of the National Institute for Health Surveillance, Saint Maurice France Cognitive reserve, occupation and cognitive ageing INSERM Unit 1061, Montpellier, France Occupational exposures and Parkinson disease INSERM Unit 1018, Villejuif, France Night work and risk of ischaemic heart disease National Research Institute on Health and Security-INRS, Nancy, France Disinfectants use among nurses in healthcare facilities and the association with type II Cyprus International Institute for Environmental and Public Health, Limassol, diabetes mellitus Cyprus Health and work conditions in teaching and research MGEN Foundation for Public Health, Paris, France COSET—cohorts for the epidemiological surveillance of occupational health Occupational Health Department of the National Institute for Health Surveillance, Saint Maurice, France COSMOS France—long-term health risks associated with the use of mobile phones IARC, Lvon, France OCAPOL—a longitudinal observatory of the effects of chronic exposure to outdoor air INSERM-UVSQ Unit 11, Villejuif, France pollution on cancer risk

prevalence of occupational biomechanical exposures and persistent musculoskeletal pain according to social position and employment status. In men and women, there was a clear gradient between social position and prevalence of occupational exposure to physical effort, squatting position, working with arms up or screwing hand. In men, the prevalence of persistent back and knee pain increased with lower social position. In women, there is a clear inverse gradient in the prevalence of pain with the social position for all sites except the neck.⁴⁶

Some of the external applications for nested studies from the call for proposals also addressed occupational factors. The main topics related to musculoskeletal disorders, chronic respiratory diseases, cognitive ageing and occupational health surveillance or to the health of teachers and researchers in relation with their working conditions. There were also projects on environmental factors such as air pollution or mobile phone use. Table 4 lists the project titles and the affiliation of the Principal Investigators (PIs) who applied for access to the cohort.

WHAT ARE THE MAIN STRENGTHS AND WEAKNESSES?

Designed as a general-purpose cohort covering a broad scope of health conditions and determinants, the CONSTANCES cohort put a special focus on occupational and environmental factors, in order to constitute a powerful tool for research on occupational and environmental factors. CONSTANCES will also provide indicators describing the health of workers in France according to occupations and economic sectors, including estimates of population attributable fractions for many occupational factors and outcomes; it also allows to study the relationships of employment trajectories (including unemployment) and health.

CONSTANCES has several strengths. CONSTANCES is a large-sized randomly sampled cohort, including participants living and working in either urban or rural neighbourhoods (84% and 16% respectively), diversified in terms of jobs and socioeconomic status. Numerous data are prospectively and repeatedly collected.

CONSTANCES has also some limitations. First it covers only salaried workers excluding agricultural and self-employed workers; however a collaboration was established with the COSET project managed by the Occupational Health Department of the National Institute for Health Surveillance, which is currently setting up two complementary cohorts, one

of agricultural workers and one of self-employed persons which were designed in a way that data sharing with CONSTANCES will be possible (http://www.invs.sante.fr/Dossiers-thematiques/ Travail-et-sante/Coset-Cohortes-pour-la-surveillance-epidemiologique-en-lien-avec-le-travail).

Another limitation is the voluntary participation of the cohort members and the low participation rate (7.3%), the same order of magnitude as other similar cohorts, like UK Biobank in which the participation rate is 5.47% (http://www.jpidataproject.eu/Home/Database/56?topicId=1). However, the use of reweighting techniques relying on the 'non-participants cohort' allows for correcting for selection effects.

Contributors MG and MZ planned the study. MC, AD, AL and YR planned the collection of the occupational factors. GS designed the reweighting methods. MG drafted the manuscript, and MG and MZ are responsible for the overall content of the manuscript.

Funding The CONSTANCES cohort is supported by the Caisse Nationale d'Assurance Maladie des travailleurs salariés-CNAMTS, and was funded in its pilot phase by the Direction générale de la santé" of the Ministry of Health (CPO 2007-2009), and by the Institut de Recherche en Santé Publique-Institut Thématique Santé Publique, and the following sponsors: Ministère de la santé et des sports, Ministère déléqué à la recherche, Institut national de la santé et de la recherche médicale, Institut national du cancer et Caisse nationale de solidarité pour l'autonomie (AMC10003LSA). CONSTANCES is accredited as a 'National Infrastructure for Biology and health' by the governmental Investissements d'avenir programme and was funded by the Agence nationale de la recherche (ANR-11-INBS-0002 grant). CONSTANCES also receives funding from MSD, AstraZeneca and Lundbeck managed by INSERM-Transfert. CONSTANCES is conducted in partnership with the National Health Insurance Fund administered by CNAMTS, and with the National Retirement Insurance Fund administered by the Caisse nationale d'assurance vieillesse-CNAV. Quality control procedures are taken in charge by ClinSearch for the data collected in the HSCs, and by Asqualab and EuroCell for the biological data. The authors also gratefully acknowledge the major contribution to the protocol of numerous colleagues, in France and abroad, who helped in the general design of the cohort, and of the participating HSCs. The authors express also their thanks to Dominique Polton from the CNAMTS for her help, and to Christophe Albert and Joël Brulard for the drawing of eligible persons and the access to the CNAV database.

Competing interests None declared.

Patient consent Obtained.

Ethics approval All confidentiality, safety and security procedures were approved by the French legal authorities. According to the French regulations, the CONSTANCES Cohort project has obtained the authorisation of the National Data Protection Authority (Commission nationale de l'informatique et des libertés-CNIL). CNIL verified that before inclusion, clear information is provided to the eligible participants

(presentation of CONSTANCES, type of data to be collected, ability to refuse to participate, informed consent, etc). Concrete procedures for setting up the two cohorts (participants and non-participants) ensure the confidentiality of the data at every point in its circulation as well as the anonymity of the cohort of nonparticipants. In addition, CONSTANCES was approved by the National Council for Statistical Information (Conseil national de l'information statistique-CNIS), the National Medical Council (Conseil national de l'Ordre des médecins-CNOM), the Institutional Review Board of the National Institute for Medical Research-INSERM and our local Committee for Persons Protection (Comité de protection des personnes).

Provenance and peer review Not commissioned; externally peer reviewed.

Open Access This is an Open Access article distributed in accordance with the Creative Commons Attribution Non Commercial (CC BY-NC 4.0) license, which permits others to distribute, remix, adapt, build upon this work non-commercially, and license their derivative works on different terms, provided the original work is properly cited and the use is non-commercial. See: http://creativecommons.org/ licenses/by-nc/4.0/

REFERENCES

- Lynge E. From cross-sectional survey to cohort study. Occup Environ Med 2009:66:428-9
- Checkoway H, Eisen EA. Developments in occupational cohort studies. Epidemiol Rev 1998:20:100-11
- Cooper AR, Van Wijngaarden E, Fisher SG, et al. A population-based cohort study of occupational exposure to magnetic fields and cardiovascular disease mortality. Ann Epidemiol 2009;19:42-8.
- MacDonald LA, Pulley L, Hein MJ, et al. Methods and feasibility of collecting occupational data for a large population-based cohort study in the United States: the reasons for geographic and racial differences in stroke study. BMC Public Health
- Slottje P, Yzermans CJ, Korevaar JC, et al. The population-based Occupational and Environmental Health Prospective Cohort Study (AMIGO) in The Netherlands. BMJ Open 2014:4:e005858
- German National Cohort (GNC) Consortium. The German National Cohort: aims, study design and organization. Eur J Epidemiol 2014;29:371-82.
- Kristensen TS, Hannerz H, Høgh A, et al. The Copenhagen Psychosocial Questionnaire—a tool for the assessment and improvement of the psychosocial work environment. Scand J Work Environ Health 2005;31:438-49.
- Feveile H, Olsen O, Burr H, et al. Danish work environment cohort study 2005: from idea to sampling design. Stat Transition 2007;8:441-58.
- 9 Peter R, Alfredsson L, Hammar N, et al. High effort, low reward, and cardiovascular risk factors in employed Swedish men and women: baseline results from the WOLF Study. J Epidemiol Community Health 1998;52:540-7.
- Hyde M, Hanson LM, Chungkham HS, et al. The impact of involuntary exit from employment in later life on the risk of major depression and being prescribed antidepressant medication. Ageing Ment Health 2015;19:381-9.
- Jones MK, Harris MA, Peters PA, et al. Prostate cancer and occupational exposure to whole-body vibration in a national population-based cohort study. Am J Ind Med 2014;57:896-905.
- Bassig BA, Friesen MC, Vermeulen R, et al. Occupational exposure to benzene and non-Hodgkin's lymphoma in a population-based cohort: the Shanghai Women's Health Study. Environ Health Perspect 2015;123:971-7.
- Dumas O, Varraso R, Zock JP, et al. Asthma history, job type and job changes 13 among US nurses. Occup Environ Med 2015;72:482-8.
- 14 http://www.gazel.inserm.fr
- 15 Goldberg M, Leclerc A, Bonenfant S, et al. Cohort profile: the GAZEL Cohort Study. Int J Epidemiol 2007;36:32-9.
- Zins M, Leclerc A, Goldberg M. The French GAZEL Cohort Study: 20 years of 16 epidemiologic research. Adv Life Course Res 2009;14:135-46.
- 17 Siemiatycki J, Richardson L, Straif K, et al. Listing occupational carcinogens. Environ Health Perspect 2004;112:1447-59.
- Kilbom S, Armstrong T, Buckle P, et al. Musculoskeletal disorders: work-related risk factors and prevention. Int J Occup Environ Health 1996;2:239-46.
- 19 Roche N, Dalmay F, Perez T, et al. Impact of chronic airflow obstruction in a working population. Eur Respir J 2008;31:1227-33.
- 20 Brayne C. The elephant in the room—healthy brains in later life, epidemiology and public health. Nat Rev Neurosci 2007;8:233-9.

- Kivimäki M., Nyberg ST., Batty GD., et al., Job strain as a risk factor for future coronary heart disease: a collaborative meta-analysis of individual participant data. Lancet 2012;380:1491-7.
- 22 Niedhammer I, Goldberg M, Leclerc A, et al. Psychosocial factors at work and subsequent depressive symptoms in the GAZEL cohort. Scand J Work Environ Health 1998:24:197-205.
- Schuring M, Robroek SJ, Lingsma HF, et al. Educational differences in trajectories of self-rated health before, during, and after entering or leaving paid employment in the European workforce. Scand J Work Environ Health 2015;41:441-50.
- Dartiques JF, Alpérovitch A. Épidémiologie et vieillissement. In: Valleron AJ, ed. Épidémiologie : conditions de son développement, et rôle des mathématiques. Rapport sur la Science et la Technologie n° 23, Comité RST de l'Académie des sciences. Éditions EDP Sciences, 2006.
- Platts LG, Netuveli G, Webb E, et al. Physical occupational exposures during working life and quality of life after labour market exit: results from the GAZEL study. Ageing Ment Health 2013;17:697-706.
- Descatha A, Herquelot E, Carton M, et al. Is physically arduous work associated with limitations after retirement? Findings from the GAZEL cohort. Occup Environ Med 2016;73:183-6.
- 27 Linn MW, Sandifer R, Stein S. Effects of unemployment on mental and physical health. Am J Public Health 1985:75:502-6.
- Kaspersen SL, Pape K, Vie GÅ, et al. Health and unemployment: 14 years of followup on job loss in the Norwegian HUNT Study. Eur J Public Health 2016;26:312-7.
- Zins M, Goldberg M, CONSTANCES team. The French CONSTANCES populationbased cohort: design, inclusion and follow-up. Eur J Epidemiol 2015;30:1317-28.
- Zins M, Berkman LF, Goldberg M, CONSTANCES team. The CONSTANCES cohort, an epidemiological research infrastructure. Methods and results of the pilot phase. EBPH 2013;10:e8921-1-e8921-1.
- Santin G, Geoffroy B, Bénézet L, SNIIR-AM Cohorts Group. In an occupational health surveillance study, auxiliary data from administrative health and occupational databases effectively corrected for nonresponse. J Clin Epidemiol 2014;67:722-30.
- 32 http://www.cnav.fr/
- Lenormand F. Le Système d'information de l'assurance maladie, le SNIIRAM et les échantillons de bénéficiaires. Courrier des statistiques 2005;33:113-14.
- http://www.cepidc.vesinet.inserm.fr/
- Siegrist J, Wege N, Pühlhofer F, et al. A short generic measure of work stress in the era of globalization: effort-reward imbalance. Int Arch Occup Environ Health 2009;82:1005-13.
- 36 http://www.ilo.org/public/english/bureau/stat/isco/index.htm
- http://unstats.un.org/unsd/cr/registry/regcst.asp?Cl=8 37
- http://www.insee.fr/fr/methodes/default.asp?page=nomenclatures/pcs2003/pcs2003. 38
- Févotte J, Dananché B, Delabre L, et al. MATGENE: a program to develop jobexposure matrices in the general population in France. Ann Occup Hyg 2011:55:865-78.
- Lavoue J, Labrèche F, Richardson L, et al. CANJEM: a general population job exposure matrix based on past expert assessments of exposure to over 250 agents. Occup Environ Med 2014;71(Suppl 1):A1-A132.
- Bentayeb M, Stempfelet M, Wagner M, et al. Retrospective modeling outdoor air pollution at a fine spatial scale in France, 1989-2008. Atmos Environ . 2014:92:267–79.
- Rey G, Jougla E, Fouillet A, et al. Ecological association between a deprivation index and mortality in France over the period 1997-2001: variations with spatial scale, degree of urbanicity, age, gender and cause of death. BMC Public Health
- Barlet M, Coldefy M, Collin C, et al. L'accessibilité potentielle localisée (APL): une nouvelle mesure de l'accessibilité aux médecins généralistes libéraux. Études et résultats 2012;795:1-8.
- Goldberg M, Hourani I, Cyr D, et al. Usage de la cigarette électronique et du tabac: premières données de la cohorte Constances, France, 2014. Bull Epidémiol Hebd 2016;15:264-71.
- Mura T, Amieva H, Goldberg M, et al. Effect size for the main cognitive function determinants in a large cross-sectional study. Eur J Neurol. Published Online First 20 Jul 2016. doi:10.1111/ene.13087
- Carton M, Leclerc A, Plouvier S, et al. Description of musculoskeletal disorders and occupational exposure from a field-pilot of a large population-based cohort (CONSTANCES). J Occup Envir Med 2013;55:859-61.

similar technologies