BMJ Open Longitudinal study of use and cost of subacromial decompression surgery: the need for effective evaluation of surgical procedures to prevent overtreatment and wasted resources

Tim Jones,^{© 1,2} Andrew J Carr,³ David Beard,³ Myles-Jay Linton,^{1,2} Leila Rooshenas,² Jenny Donovan,^{1,2} William Hollingworth^{1,2}

ABSTRACT

Objectives To illustrate the need for better evaluation of surgical procedures, we investigated the use and cost of subacromial decompression in England over the last decade compared with other countries and explored how this related to the conduct and outcomes of randomised, placebo-controlled clinical trials.

Design Longitudinal observational study using Hospital Episode Statistics linked to Payment by Results tariffs in England, 2007/2008 to 2016/2017.

Setting Hospital care in England; Finland; New York State, USA; Florida State, USA and Western Australia.

ParticipantsPatients with subacromial shoulder pain.**Interventions**Subacromial decompression.

Main outcome measures National procedure rates, costs and variation between clinical commissioning groups in England.

Results Without robust clinical evidence, the use of subacromial decompression in England increased by 91% from 15112 procedures (30 per 100000 population) in 2007/2008, to 28802 procedures (52 per 100 000 population) in 2016/2017, costing over £125 million per year. Rates of use of subacromial decompression are even higher internationally: Finland (131 per 100000 in 2011), Florida State (130 per 100 000 in 2007), Western Australia (115 per 100 000 in 2013) and New York State (102 per 100 000 in 2006). Two randomised placebo-controlled trials have recently (2018) shown the procedure to be no more effective than placebo or conservative approaches. Health systems appear unable to avoid the rapid widespread use of procedures of unknown effectiveness, and methods for ceasing ineffective treatments are underdeveloped.

Conclusions Without good evidence, nearly 30 000 subacromial decompression procedures have been commissioned each year in England, costing over £1 billion since 2007/2008. Even higher rates of procedures are carried out in countries with less regulated health systems. High quality randomised trials need to be initiated before widespread adoption of promising operative procedures to avoid overtreatment and wasted resources, and methods to prevent or desist the use of ineffective procedures need to be expedited.

Strengths and limitations of this study

- Our study used a national, longitudinal data set over a 10 year period covering all National Health Service (NHS) secondary care providers in England, and private provision for NHS-funded patients.
- Hospital Episode Statistics are linked to hospital payments, which is a strong incentive to provide complete data, and allowed us to explore costs of subacromial decompression in England.
- We provide international comparisons of the use of subacromial decompression surgery.
- Our data are from 2007/2008 onwards, so we underestimate the amount spent on subacromial decompression prior to publication of major clinical trial results (Can Shoulder Arthroscopy Work (CSAW) and Finnish Subacromial Impingement Arthroscopy Controlled Trial (FIMPACT)).
- There may be additional factors influencing surgery rates which we have not controlled for (eg, private health insurance coverage).

INTRODUCTION

Health and social care services are 'straining at the seams' following increasing demand for services from an ageing population with more complex needs.¹ In England, over 200 clinical commissioning groups (CCGs) have a budget to purchase health services for their local populations.² Hospital care currently accounts for 48.5% (£74 billion) of government the local health expenditure in the UK.³ It is vital that commissioners make evidence-based decisions to maximise the effectiveness of this hospital care budget to benefit the overall health of the population.

Medicines must be licensed for use for a particular condition, requiring pharmaceutical companies to provide evidence of effectiveness from clinical trials to relevant agencies such as the Medicines and Healthcare products

1

Beard D, *et al.* Longitudinal study of use and cost of subacromial decompression surgery: the need for effective evaluation of surgical procedures to prevent overtreatment and wasted resources. *BMJ Open* 2019;**9**:e030229. doi:10.1136/ bmjopen-2019-030229

To cite: Jones T. Carr AJ.

Prepublication history and additional material for this paper are available online. To view these files, please visit the journal online (http://dx.doi. org/10.1136/bmjopen-2019-030229).

Received 05 March 2019 Revised 01 July 2019 Accepted 25 July 2019

Check for updates

© Author(s) (or their employer(s)) 2019. Re-use permitted under CC BY. Published by BMJ.

¹The National Institute for Health Research Collaboration for Leadership in Applied Health Research and Care West (NIHR CLAHRC West), University Hospitals Bristol NHS Foundation Trust, Bristol, UK ²Population Health Sciences, University of Bristol, Bristol, UK ³Nuffield Department of Orthopaedics, Rheumatology and Musculoskeletal Sciences, University of Oxford, Botany Research Centre, Oxford, UK


Correspondence to

Dr Tim Jones; Timothy.Jones@bristol.ac.uk Regulatory Agency in the UK,⁴ European Medicines Agency in the European Union or the Food and Drug Administration in the USA.⁵ In the UK, the National Institute for Health and Care Excellence (NICE) also evaluates the cost-effectiveness of many medicines and does not recommend those which do not provide value. These regulatory processes have their limitations,⁶ but require robust evidence for the introduction of new treatments. The quality of evidence required to introduce new surgical procedures is not as strict as for medicines,⁴⁵ in part because no specific product such as a drug or device is involved; it can be difficult to categorise procedures as 'new' rather than modifications and outcomes may depend on the skill of the practitioner as well as the procedure itself.⁴ Once introduced, use of procedures can spread by clinical consensus,⁵ and established practice and clinical evidence often take many years to be updated.⁷⁸

National Health Service (NHS) England has recently commissioned a consultation regarding the use of 17 hospital procedures,⁹ one of which is subacromial decompression for shoulder pain. Shoulder pain is common, with a lifetime prevalence of up to 66.7%.¹⁰ Most of these cases (up to 70%) are related to rotator cuff tears or subacromial pain.¹¹ Subacromial pain is often considered to be caused by bony 'spurs' forming on the acromion, part of the shoulder blade, leading to inflammation in the surrounding bursa and tendons.^{12 13} Subacromial decompression removes the bony spur on the acromion and releases the coracohumeral ligament.^{13 14} There has been a rapidly increasing use of subacromial decompression in England, with over 21000 procedures carried out in 2009/2010.¹³

Several randomised controlled trials (RCTs) since the early 1990s have compared subacromial decompression to non-operative treatment (eg, exercise) for shoulder pain and found no evidence of effectiveness.^{15–17} Two recent multicentre RCTs including a placebo surgery arm have further questioned the effectiveness of subacromial decompression for shoulder pain.^{18 19} The CSAW trial,^{12 18} recruiting in England from 2012 to 2015, compared arthroscopic subacromial decompression surgery, placebo (investigational shoulder arthroscopy) and no treatment.¹⁸ It found no difference in shoulder function after 6 months between the arthroscopic subacromial decompression group and the arthroscopy only (placebo) group, with a small, non-clinically significant benefit of surgery over the no treatment control. The FIMPACT trial,¹⁹ recruiting in Finland from 2005 to 2013, compared subacromial decompression with placebo surgery and exercise therapy and echoed the results of CSAW, extending them to 2years follow-up. A recent Cochrane review including CSAW, FIMPACT and earlier RCTs, found high-certainty evidence that subacromial decompression does not improve pain, function or health-related quality of life.²⁰ This seriously questions whether the resources invested in subacromial decompression represent good value for money for the NHS. As a result, a recent BMJ article made a strong recommendation against subacromial decompression surgery for chronic shoulder pain.²¹

In this study we use subacromial decompression for shoulder pain as an example to explore the relationship



This procedure code in any
position
O29.1 Subacromial
decompression

Figure 1 ICD-10 and OPCS-4 codes used to define subacromial decompression.¹³ ICD-10, International Classification of Diseases - version 10;OPCS-4, Office of Population, Censuses and Surveys- fourth revision.

Protected by copyright, includi between evolving evidence and clinical practice for hospital procedures, including how many procedures were performed Вu over the last 10 years and how much money was spent before ę RCT evidence raised questions about the procedure's value; uses related to text how procedure rates compare to other countries and how the NHS might reduce the numbers of these procedures.

METHODS

Data sources

Subacromial decompression procedures were identified using the 'admitted patient care' hospital episode statistics (HES-APC). HES is a routinely collected data set that records all episodes of care provided to patients admitted (day case or inpatient) to NHS hospitals in England and NHS-funded patients treated in the independent sector.^{22 23} Each episode in HES represents a period of care under one consultant team. Up to 20 diagnoses are recorded per episode using the International Classification of Diseases (ICD) version 10. Up to 24 clinical procedures per episode may be recorded using Office of Population, Censuses and Surveys (OPCS) (fourth revision) codes. HES also includes the Lower Super Output Area of residence for each patient.²⁴

Identifying subacromial decompression

lar tec We extracted anonymised, individual episodes in the HES-APC (2007/2008 to 2016/2017) data set. We used diagnosis and procedure codes¹³ (figure 1) to identify subacromial decompression. A small number of patients received (0.3% of all episodes). When these were for the same proce-dure with the same laterality (0.25% of all)assumed coding error duplication so excluded the episodes. If a procedure was marked as bilateral (0.6%), this was counted as two procedures. We excluded patients who were not resident in England.

Estimating procedure rates

National trends over time were estimated using directly standardised procedure rates²⁵ (per 100000 population), with

and

dat

. ح

nd simi



and

data

3

≥

nd similar tecl

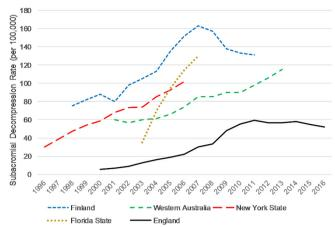


Figure 2 Directly standardised rates (per 100000 people) of subacromial decompression in England; Finland; New York State, USA: Florida State, USA and Western Australia notes for figure 2. England data prior to 2007 is taken from Judge et al.¹³; New York State data is for subacromial decompression with or without rotator cuff repair, while data for Florida State, Finland and Western Australia is for subacromial decompression alone.³⁷⁻⁴⁰

the population of England in 2016 as our standard population. For comparison of smaller areas, we estimated indirectly standardised rates²⁶ per 100000 population, using the same standard population, and adjusting for deprivation and ethnicity (see online supplementary appendix A for more details).

Estimating procedure costs

6

Costs were estimated for each financial year by linking Healthcare Resource Group codes for each admission in HES with the Department of Health Payment by Results National Tariffs for the appropriate financial year 2^{27-36} ; see online supplementary appendix A for more details.

International comparisons

A search of MEDLINE and the Cumulative Index of Nursing and Allied Health (CINAHL) databases was conducted for the terms 'acromioplasty' or 'subacromial decompression' in conjunction with 'incidence' or 'prevalence' or 'epidemiology'. One author (TJ) screened the results for articles including rates of subacromial decompression contemporary with our data, and further screened cited articles within included studies, as well as articles which cited included studies.

All statistical analyses were conducted using Stata/MP 14.2 for Windows and we mapped variation in procedure rates across England in 2016/2017 using ArcGIS ArcMap 10.5.1 for Desktop.

Patient and public involvement

There was no patient involvement in the design or conduct of this study. Two patients involved in the CSAW trial reviewed this manuscript; they were interested by the results and the cost-focussed perspective.

Table 1	Descriptive information for subacromial	
decomp	ession patients, 2007/2008 and 2016/201	7

	2007/08	2016/17
Procedure count	15112	28802
% Women	51.0	52.0
Age in years (SD)	54.94 (12.55)	54.89 (12.39)
% Arthroscopy	39.0	94.1
% Independent providers	2.4	31.9
% Day-case	51.0	79.3

RESULTS

The use of subacromial decompression in England

Protected by copyright, There were 15112 subacromial decompression procedures (30 per 100000 population) in 2007/2008, rising to 28802 procedures (52 per 100000 population) in 2016/2017 (figure 2), excluding those done in combination with rotator cuff repair. This represents a 91% increase in the number **B** of subacromial decompressions over 10 years, with 266692 procedures carried out in total. Most of this increase took glace before 2011/2012, and procedure rates have slightly g decreased between 2011/2012 and 2016/2017. While the re gender balance and age of those having shoulder surgery have remained steady over the last decade, the proportion of procedures conducted as day cases, using arthroscopy, text and/or by independent (ie, non-NHS) providers, have all increased (table 1).

The cost of subacromial decompression in England

In 2016/2017, the median cost of an elective admission for subacromial decompression alone was £4476. The cost of subacromial decompression in England rose from £33 million in 2007/2008 to £125 million in 2016/2017. training Over the 10-year period between 2007/2008 and 2016/2017 just under £1.1 billion was spent on subacromial decompression (excluding procedures done in combination with rotator cuff repair).

Variation in use of subacromial decompression in England

In 2016/2017 there was substantial variation in procedure rates between CCGs, after adjusting for age, sex, deprivation and ethnicity profiles (figure 3). The map demonstrates pockets of very high use (>150% of the expected rate), for example in the Reading area, Wiltshire and East Lincolnshire. There were also areas where procedure rates were less than 50% of the expected rate, such as in Worcestershire, Gloucestershire, Swindon and North Norfolk. In 2016/2017 the ratio of procedure rates between a 'high use' CCG at the 90th percentile and a 'low use' CCG at the 10th percentile was 2.7 (95% CI: 2.2 to 3.4). This ratio is lower than the 2007/2008 ratio of 3.6 (95% CI: 2.2 to 6.1), although overlapping CIs suggest this may be due to chance variation; see table 2.

Open access

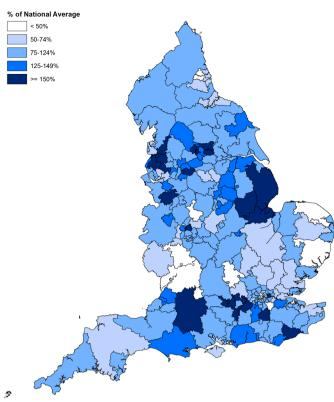


Figure 3 Indirectly standardised rates of subacromial decompression by clinical commissioning group in England. 2016/2017.

International comparison of rates of subacromial decompression

Table 3 shows rates of subacromial decompression in the most recent year available from England, Finland, Florida State, New York State and Western Australia. Rates in England were lower, often only half, that of other countries. For subacromial decompression alone, the procedure rates were lower in England (52 per 100000 in 2016/2017) than Western Australia (roughly 115 per 100000 in 2013),³⁷

 Table 2
 90th/10th percentile ratios for directly age-sex
standardised rates of subacromial decompression by clinicalcommissioning group, England, 2007/2008 to 2016/2017

Year	90 th percentile	10 th percentile	90 th /10 th ratio (95% CI*)
2007/08	53	15	3.6 (2.2 to 6.1)
2008/09	55	16	3.3 (2.1 to 5.2)
2009/10	72	27	2.6 (2.0 to 3.5)
2010/11	87	33	2.6 (1.9 to 3.6)
2011/12	89	36	2.5 (2.0 to 3.1)
2012/13	90	33	2.7 (2.0 to 3.7)
2013/14	88	34	2.6 (2.1 to 3.3)
2014/15	89	33	2.7 (2.0 to 3.7)
2015/16	81	33	2.5 (1.4 to 4.3)
2016/17	83	30	2.7 (2.2 to 3.4)

*Confidence intervals for rate ratios.⁶¹

Table 3 International comparisons of age-sex-standardised rates of subacromial decompression

Article	Country	Data year	SAD rate (per 100000 population)
Thorpe et al ³⁷	Western Australia	2013	~115
Paloneva et al ³⁹	Finland	2011	131
Vitale et al ⁴⁰	New York State	2006	102
lyengar et al ³⁸	Florida State	2007	~130
Our Data	England	2016/17	52

Numbers for Thorpe et al and Iyengar et al³⁸ were estimated from a graph; New York State data is for subacromial decompression with/without rotator cuff repair.

SAD, subacromial decompression.37-40

Florida State (130 per 100000 in 2007)³⁸ and Finland (131 per 100000 in 2011).³⁹

ō Figure 2 compares trends in rates of subacromial decomuses pression in England, Finland, Florida State, New York State and Western Australia. The rate of increase for subacromial decompression observed in our study (x2 between 2007/2008 and 2016/2017) was similar to Western Australia (x2 between 2001 and 2013),³⁷ Finland (x2.2 between 1998 and 2007)³⁹ and New York State (x2.5 between 1996 and 2006),⁴⁰ but lower than Florida State (x4.4 between 2003 and 2007)³⁸ The state (x4.4 between 2003 and 2007)³⁸ The state (x4.4 between 2003 and 2007)³⁸ The state (x4.4 between 2003 and 2007)³⁹ and New York State (x4.4 between 2003 and 2007)³⁹ and New York State (x4.4 between 2003 and 2007)³⁹ and New York State (x4.4 between 2003 and 2007)³⁹ and New York State (x4.4 between 2003 and 2007)³⁹ and New York State (x4.4 between 2003 and 2007)³⁸ The state State (x4.4 between 2003 and 2007)³⁹ and New York State (x4.4 between 2003 and 2007)³⁰ but lower than Florida State (x4.4 between 2003 and 2007)³⁰ and 2007)³⁰ The state State State (x4.4 between 2003 and 2007)³⁰ The state 2007).³⁸ The use of subacromial decompression in Finland peaked in 2007 and has since been declining, at least in publicly-funded hospitals, which has been attributed to accumulating evidence that it is no more clinically effective than non-surgical alternatives.³⁹

DISCUSSION

Statement of principal findings

data mining, Al training, NHS England carries out nearly 30000 subacromial decom-ھ pu pression operations per year, at an annual cost of over £125 million. Between 2007/2008 and 2016/2017, 266692 subacromial decompression procedures were carried out in England costing nearly £1.1 billion, before the addition of the CSAW and FIMPACT placebo-controlled trial results to the existing evidence prompted serious questions about the clinical benefit of the procedure. Rates of subacromial decompression alone in England have gradually declined R since 2011/2012, although an increasing number are carried out in combination with rotator cuff repair. There was large variation between CCGs in England, even after adjustment for demographic variables, with 'high-use' areas carrying out nearly three times as many procedures as 'lowuse' areas. Procedure rates in England were notably lower than other countries, arguing against any levelling of procedure rates being due to saturation of 'demand' for shoulder surgery.

an

Protected by copyright, including

Strengths and weaknesses of the study

Our study used a national, longitudinal data set over a 10-year period covering all NHS secondary care providers in England. Hospital Episode Statistics are administrative rather than specifically designed for research. However, HES is also linked to payments for hospitals, which is a strong incentive to provide complete data, and allowed us to produce what we believe is the first exploration of costs associated with subacromial decompression in England. Payment by results tariffs are based on average national costs and may not reflect precise costs for each hospital admission. Population denominators, and linkage to the indices of multiple deprivation and census ethnicity data, allowed us to investigate trends and variations in procedure rates standardised on age, sex, deprivation and ethnicity. HES data records patients' area of residence, so we compared procedure rates based on place of residence rather than place of treatment. There may be other factors influencing rates which we have not controlled for (eg, private health insurance coverage). HES does not record procedures which are privately funded and provided, meaning our surgery rates are an underestimate of the population rate. We only provide cost data from 2007/2008 onwards, so we underestimate the amount spent on subacromial decompression prior to publication of the CSAW and FIMPACT trial results. International estimations of procedure rates do not use identical definitions of procedures and inclusion/exclusion criteria, but should be broadly comparable.

Implications for policymakers and clinicians

NHS England spent over £1 billion on subacromial decompression during the last 10 years without having compelling evidence of clinical effectiveness or cost-effectiveness. Rates of subacromial decompression were already rising rapidly from 2000/2001 onwards.¹³ It seems plausible that increasing awareness of concerns about the effectiveness of subacromial decompression surgery¹⁵⁻¹⁷ and well-known recruitment to the CSAW trial tempered the rise in use of this surgery in England, otherwise more may have been spent. The CSAW trial involved 51 surgeons in 30 centres throughout the UK and was widely advertised and discussed among shoulder surgeons and shoulder physiotherapists. Extensive consultation was carried out by the trial team prior to and during the trial, including presentations at national meetings surveys and visits to individual surgeons and centres.⁴¹ A similar plateau/decrease in procedures was observed in Finland after the commencement of the FIMPACT study in 2005 which involved only three centres in Finland (figure 2). It is likely that awareness of a potential lack of effectiveness of subacromial decompression had been growing in the years before CSAW and FIMPACT, based on earlier trial results.¹⁵⁻¹⁷ However, it took well over a decade of increasing subacromial decompression use for clinical trial groups to run high quality, low risk-of-bias, placebo-controlled studies randomising a few hundred patients (313 patients for CSAW¹⁸ and 210 in FIMPACT¹⁹ to investigate its effectiveness. This delay may be due to perceived difficulties in recruiting patients to surgical trials with non-surgical comparators (eg,

UKUFF,⁴² as well as known challenges of conducting surgical RCTs.⁴³ Methods to optimise recruitment, as used in CSAW and other trials,⁴⁴ are available to support the completion of such 'difficult' trials⁴⁵; this should not now be a barrier to rapidly initiating trials to provide robust evidence about surgical interventions before they become widespread. More time is needed to see the longer-term impact of publication of the CSAW and FIMPACT results on subacromial decompression rates, both in the UK and internationally.

The NICE requires evidence of cost-effectiveness to recommend new medicines to be paid for by the NHS. It is unclear why the bar for introducing expensive surgical procedures should be significantly lower. A balance needs to be struck ş between supporting innovation in surgical procedures and preventing unnecessary treatment. New initiatives such 8 as IDEAL (Idea, Development, Exploration, Assessment, Long-term Follow-up, Improving the Quality of Research in Surgery)⁴⁶ aim to provide such a regulatory framework for introducing new interventions.

It is important that new evidence is disseminated quickly without causing inequities in access to care. NICE published an updated Clinical Knowledge Summary for shoulder pain in April 2017⁴⁷ incorporating information from a commisin April 2017⁴⁷ incorporating information from a commis-sioning guide published by the Royal College of Surgeons.⁴⁸ This recommended a range of conservative treatments **reat** from physiotherapy to corticosteroid injections, before **reat** surgery. However, many CCGs introduced their own criteria-based policies for access to shoulder surgery (eg, through Individual Funding Requests),⁴⁹ essentially meaning that e commissioners would only pay providers for surgery under particular circumstances. These were implemented at different times and with different details, underlining the different times and with different details, underlining the extent to which insufficient evidence may drive clinical and commissioner uncertainty,⁵⁰ and possibly leading to the wide variations shown across CCGs in our data. Where scientific evidence is applicable nationally or internationally, it would seem more efficient and appropriate to apply national policies to inform optimal use and encourage further research. There is a need to improve techniques for empirically-informed policy development in collaboration with relevant stakeholders.^{51 52}

Despite the criticisms provided above, England has lower rates of shoulder surgery than other countries. The reasons for this are uncertain but could be due to differences in the health systems (eg, general practitioner gatekeeping of services), access to surgery and hospital reimbursement. Additionally, the National Institute of Health Research in England has funded major clinical trials on shoulder surgery,^{18 42} as well as other procedures^{53 54}; and is about to \mathscr{B} fund a further clinical trial to compare surgery with placebo surgery for partial thickness rotator cuff tears.⁵⁵ While the UK's national regulatory processes are imperfect, they may provide examples to learn from. However, these processes did not sufficiently constrain the use of subacromial decompression, a procedure later found to have little clinical benefit.

There have been several other controversies regarding the lack of effectiveness of procedures which have become

≥

Protected by copyright, including for uses related to text and data mining, AI training, and similar technologies

Open access

commonplace. One example is the use of stents to open narrowed arteries for treatment of stable angina (chest pain). Around half a million people receive stents for stable angina each year in the USA and Europe,⁵⁶ but a recent (RCT) including a placebo intervention found no difference in chest pain outcomes between inserting a stent and using standard medications.⁵⁷ Another example is arthroscopy to clean out the knee joint, on which around \$4billion is spent each year in the USA.⁵⁸ Recent RCTs,^{59 60} including one using a placebo procedure as a comparison,⁶⁰ found no evidence of effectiveness to justify the spending. While we use subacromial decompression as an example in this study, our observations are likely to apply to interventional procedures more generally.

Unanswered questions and future research

The example of subacromial decompression highlights that, in the absence of rigorous evaluation, costly interventions can proliferate over a long period of time. To maximise limited resources, it is vital that methods are developed to identify promising procedures early and commission trials to examine their value, as well as identify existing health technologies that may be ineffective, leading to overtreatment and wasting of resources.

There is an opportunity for a natural experiment exploring the impact of the results of the CSAW and FIMPACT trials^{18 19} on the development of CCG policies, national guidelines and clinical decision-making with surgeons and patients. It is arguable that we should now see swift reductions in the use of subacromial decompression; research studies could help enhance the transfer of knowledge from trials into clinical practice.

CONCLUSIONS

NHS England pays for nearly 30000 shoulder subacromial decompression procedures each year at an annual cost of over £125 million, with little evidence that they are effective or cost-effective. The rates of this operation in other countries are even higher. This raises serious questions around the regulatory and professional processes governing the adoption and widespread use of surgical interventions. High quality RCTs should be funded early to examine the effectiveness and cost-effectiveness of expensive procedures using methods to optimise recruitment, and robust processes should be developed to reduce the use of ineffective procedures.

Acknowledgements The authors would like to thank two patients from the CSAW trial, Carol Brennan and Dair Farrer-Hockley, who took the time to read and comment on this manuscript.

Contributors This publication is the work of the authors, who serve as guarantors for the contents of this paper. TJ contributed to study design, data cleaning, data analysis, interpretation of results and writing the manuscript. M-JL contributed to study design, data cleaning, interpretation of results and writing the manuscript. AJC contributed to study design, interpretation of results and writing the manuscript. DB, LR, and JD contributed to interpretation of results and writing the manuscript. WH contributed to study conceptualisation, study design, interpretation of results and writing the manuscript. TJ had full access to the data in the study

and takes responsibility for the integrity of the data and the accuracy of the data analysis.

Funding This research was funded by the National Institute for Health Research (NIHR) Collaboration for Leadership in Applied Health Research and Care West (NIHR CLAHRC West). The views expressed in this article are those of the author(s) and not necessarily those of the NHS, the NIHR or the Department of Health and Social Care.

Map disclaimer The depiction of boundaries on the map(s) in this article do not imply the expression of any opinion whatsoever on the part of BMJ (or any member of its group) concerning the legal status of any country, territory, jurisdiction or area or of its authorities. The map(s) are provided without any warranty of any kind, either express or implied.

Competing interests All authors have completed the ICMJE uniform disclosure form at www.icmje.org/ coi_disclosure.pdf and declare: TJ and JD had financial support from NIHR CLAHRC West for the submitted work; no financial relationships with any organisations that might have an interest in the submitted work in the previous three years; no other relationships or activities that could appear to have influenced the submitted work.

Patient consent for publication Not required.

Ethics approval We were provided with routinely-collected Hospital Episode Statistics data under licence from NHS Digital (DARS-NIC-17875-X7K1V). The licence allows us to use the information under Section 261 of the Health and Social Care Act 2012, 2(b)(ii): "after taking into account the public interest as well as the interests of the relevant person, considers that it is appropriate for the information to be disseminated".

Provenance and peer review Not commissioned; externally peer reviewed.

Data availability statement Data may be obtained from a third party and are not publicly available.

Open access This is an open access article distributed in accordance with the Creative Commons Attribution 4.0 Unported (CC BY 4.0) license, which permits others to copy, redistribute, remix, transform and build upon this work for any purpose, provided the original work is properly cited, a link to the licence is given, and indication of whether changes were made. See: https://creativecommons.org/licenses/by/4.0/.

REFERENCES

- Care Quality Commission. The state of health care and adult social care in England, 2017. Available: http://www.cqc.org.uk/sites/default/ files/20171017_stateofcare1617_report.pdf
- NHS Clinical Commissioners. About CCGs, 2017. Available: https:// www.nhscc.org/ccgs/ [Accessed 3 Nov 2017].
- Office for National Statistics. Uk health accounts: 2016, 2018. Available: https://www.ons.gov.uk/peoplepopulationandcommunity/ healthandsocialcare/healthcaresystem/bulletins/ukhealthaccounts/ 2016
- Campbell B. Regulation and safe adoption of new medical devices and procedures. *Br Med Bull* 2013;107:5–18.
- Darrow JJ. Explaining the absence of surgical procedure regulation. Cornell J Law Public Policy 2017;27:189–206.
- Hollingworth W, Jones T, Reeves BC, et al. A longitudinal study to assess the frequency and cost of antivascular endothelial therapy, and inequalities in access, in England between 2005 and 2015. BMJ Open 2017;7:e018289.
- Tatsioni A, Bonitsis NG, Ioannidis JPA. Persistence of contradicted claims in the literature. JAMA 2007;298:2517–26.
- Jevne J. The sexy scalpel: unnecessary shoulder surgery on the rise. Br J Sports Med 2015;49:1031–2.
- NHS Éngland, NHS Clinical Commissioners, Academy of Medical Royal Colleges, et al. *Evidence-Based interventions: consultation document: NHS England*, 2018.
- Luime JJ, Koes BW, Hendriksen IJM, et al. Prevalence and incidence of shoulder pain in the general population; a systematic review. Scand J Rheumatol 2004;33:73–81.
- 11. Mitchell C, Adebajo A, Hay E, *et al.* Shoulder pain: diagnosis and management in primary care. *BMJ* 2005;331:1124–8.
- Beard D, Rees J, Rombach I, et al. The CSAW study (can shoulder arthroscopy work?) – a placebo-controlled surgical intervention trial assessing the clinical and cost effectiveness of arthroscopic subacromial decompression for shoulder pain: study protocol for a randomised controlled trial. *Trials* 2015;16.
- 13. Judge A, Murphy RJ, Maxwell R, et al. Temporal trends and geographical variation in the use of subacromial decompression and

for uses related to text

and data mining, Al training, and

similar

technologies.

Protected by copyright, including

rotator cuff repair of the shoulder in England. *Bone Joint J* 2014;96-B:70-4.

- Chalmers PN, Romeo AA. Arthroscopic subacromial decompression and Acromioplasty. JBJS Essential Surgical Techniques 2016;6.
- Brox JI, Staff PH, Ljunggren AE, et al. Arthroscopic surgery compared with supervised exercises in patients with rotator cuff disease (stage II impingement syndrome). BMJ 1993;307:899–903.
- Haahr JP, Østergaard Š, Dalsgaard J, et al. Exercises versus arthroscopic decompression in patients with subacromial impingement: a randomised, controlled study in 90 cases with a one year follow up. Ann Rheum Dis 2005;64:760–4.
- Ketola S, Lehtinen J, Arnala I, *et al.* Does arthroscopic acromioplasty provide any additional value in the treatment of shoulder impingement syndrome?: a two-year randomised controlled trial. *J Bone Joint Surg Br* 2009;91:1326–34.
- Beard DJ, Rees JL, Cook JA, et al. Arthroscopic subacromial decompression for subacromial shoulder pain (CSAW): a multicentre, pragmatic, parallel group, placebo-controlled, three-group, randomised surgical trial. *The Lancet* 2017.
- Paavola M, Malmivaara A, Taimela S, et al. Subacromial decompression versus diagnostic arthroscopy for shoulder impingement: randomised, placebo surgery controlled clinical trial. *Bmj-Brit Med J* 2018;362.
- Karjalainen TV, Jain NB, Page CM, et al. Subacromial decompression surgery for rotator cuff disease. Cochrane Database Syst Rev 2019;16. 1).
- Vandvik PO, Lähdeoja T, Ardern C, et al. Subacromial decompression surgery for adults with shoulder pain: a clinical practice guideline. BMJ 2019;55.
- 22. Health and Social Care Information Centre. *Hospital episode* statistics (*hES*) analysis guide, 2015.
- Herbert A, Wijlaars L, Zylbersztejn A, et al. Data resource profile: Hospital episode statistics admitted patient care (hES APC). Int J Epidemiol 2017;46:1093–1093i.
- NHS Digital. Lower layer super output area. Available: https://www. datadictionary.nhs.uk/data_dictionary/nhs_business_definitions/l/ lower_layer_super_output_area_de.asp?shownav=1 [Accessed 14 May 2018].
- 25. Standardization: a classic epidemiological method for the comparison of rates. *Epidemiol Bull* 2002;23:9–12.
- 26. Anon. Standardization: a classic epidemiological method for the comparison of rates. *Epidemiol Bull* 2002;23:9–12.
- Department of Health. Payment by results national Tariffs 2016/17, 2016. Available: https://www.gov.uk/government/publications/nhsnational-tariff-payment-system-201617 [Accessed 30 Nov 2017].
- Department of Health, 2015. Payment by results enhanced tariff option. Available: http://webarchive.nationalarchives.gov.uk/ 20161103233943/https://www.england.nhs.uk/resources/pay-syst/ tariff-guide/ [Accessed 30 Nov 2017].
- Department of Health. Payment by results national Tariffs, 2014. Available: https://www.gov.uk/government/publications/nationaltariff-payment-system-2014-to-2015 [Accessed 30 Nov 2017].
- Department of Health. Payment by results national Tariffs, 2013. Available: https://www.gov.uk/government/publications/paymentby-results-pbr-operational-guidance-and-tariffs [Accessed 30 Nov 2017].
- Department of Health. Payment by results national Tariffs, 2012. Available: https://www.gov.uk/government/publications/confirmationof-payment-by-results-pbr-arrangements-for-2012-13 [Accessed 30 Nov 2017].
- Department of Health. Payment by results national Tariffs, 2011. Available: http://webarchive.nationalarchives.gov.uk/ 20130507170152/https://www.gov.uk/government/publications/ confirmation-of-payment-by-results-pbr-arrangements- for-2011-12 [Accessed 30 Nov 2017].
- Department of Health. Payment by results national Tariffs, 2010. Available: https://data.gov.uk/dataset/payment-by-results-2010-11national-tariff-information [Accessed 30 Nov 2017].
- Department of Health. Payment by results national Tariffs, 2009. Available: http://webarchive.nationalarchives.gov.uk/+/http://www. dh.gov.uk/en/Publicationsandstatistics/Publications/PublicationsPoli cyAndGuidance/DH_094091 [Accessed 30 Nov 2017].
- Department of Health. Payment by results national Tariffs, 2008. Available: http://webarchive.nationalarchives.gov.uk/+/http://www. dh.gov.uk/en/Managingyourorganisation/Financeandplanning/ NHSFinancialReforms/DH_081238 [Accessed 30 Nov 2017].
- Department of Health. Payment by results national Tariffs, 2007. Available: http://webarchive.nationalarchives.gov.uk/+/http://www.

dh.gov.uk/en/Publicationsandstatistics/Publications/PublicationsPoli cyAndGuidance/DH_062914 [Accessed 30 Nov 2017].

- Thorpe A, Hurworth M, O'Sullivan P, et al. Rising trends in surgery for rotator cuff disease in Western Australia. ANZ J Surg 2016;86:801–4.
- Iyengar JJ, Samagh SP, Schairer W, *et al.* Current trends in rotator cuff repair: surgical technique, setting, and cost. *Arthroscopy* 2014;30:284–8.
- Paloneva J, Lepola V, Karppinen J, et al. Declining incidence of acromioplasty in Finland. Acta Orthop 2015;86:220–4.
- Vitale MA, Arons RR, Hurwitz S, *et al.* The rising incidence of acromioplasty. *J Bone Joint Surg Am* 2010;92:1842–50.
- Wartolowska K, Beard DJ, Carr AJ. Attitudes and beliefs about placebo surgery among orthopedic shoulder surgeons in the United Kingdom. *PLoS One* 2014;9:e91699.
- Carr A, Cooper C, Campbell MK, *et al.* Effectiveness of open and arthroscopic rotator cuff repair (UKUFF) a randomised controlled trial. *Bone Joint J* 2017;99b:107–15.
- Cook JA, Ramsay CR, Norrie J. Recruitment to publicly funded trials--are surgical trials really different? *Contemp Clin Trials* 2008;29:631–4.
- 44. Rooshenas L, Scott LJ, Blazeby JM, *et al*. The quintet recruitment intervention supported five randomized trials to recruit to target: a mixed-methods evaluation, 2018
- 45. Donovan JL, Rooshenas L, Jepson M, *et al*. Optimising recruitment and informed consent in randomised controlled trials: the development and implementation of the quintet recruitment intervention (QRI). *Trials* 2016;17.
- Hirst A, Philippou Y, Blazeby J, et al. No surgical innovation without evaluation: evolution and further development of the ideal framework and recommendations. *Annals of Surgery* 2018.
- 47. National Institute for Health and Care Excellence. Shoulder pain, 2017.
- 48. The Royal College of Surgeons of England. *Commissioning guide:* subacromial shoulder pain, 2014.
- 49. lacobucci G. Pressure on NHS finances drives new wave of postcode rationing. *Bmj-Brit Med J* 2017;358.
- Wennberg JE, Barnes BA, Zubkoff M. Professional uncertainty and the problem of supplier-induced demand. Soc Sci Med 1982;16:811–24.
- Hollingworth W, Rooshenas L, Busby J, et al. Using clinical practice variations as a method for commissioners and clinicians to identify and prioritise opportunities for disinvestment in health care: a crosssectional study, systematic reviews and qualitative study. *Health Services and Delivery Research* 2015;3:1–172.
- Rooshenas L, Owen-Smith A, Hollingworth W, et al. "I won't call it rationing...": an ethnographic study of healthcare disinvestment in theory and practice. Soc Sci Med 2015;128:273–81.
- Hamdy FC, Donovan JL, Lane JA, et al. 10-Year outcomes after monitoring, surgery, or radiotherapy for localized prostate cancer. N Engl J Med 2016;375:1415–24.
- Rubie I, Haighton C, O'Hara J, et al. The National randomised controlled trial of tonsillectomy in adults (NATTINA): a clinical and cost-effectiveness study: study protocol for a randomised control trial. *Trials* 2015;16:263.
- 55. National Institute for Health Research. 18/109 management of partial thickness Rotator-cuff tears, 2018. Available: https://www.nihr.ac.uk/ funding-and-support/funding-opportunities/18109-management-ofpartial-thickness-rotator-cuff-tears/89052018
- Belluz J. Thousands of heart patients get stents that may do more harm than good: Vox, 2017. Available: https://www.vox.com/scienceand-health/2017/11/3/16599072/stent-chest-pain-treatment-anginanot-effective
- 57. Al-Lamee R, Thompson D, Dehbi H-M, *et al*. Percutaneous coronary intervention in stable angina (ORBITA): a double-blind, randomised controlled trial. *The Lancet* 2018;391:31–40.
- Epstein D. When evidence says NO, but doctors say Yes: ProPublica, 2017. Available: https://web.archive.org/web/20170316151510/ https://www.propublica.org/article/when-evidence-says-no-butdoctors-say-yes2018
- Katz JN, Brophy RH, Chaisson CE, *et al*. Surgery versus physical therapy for a meniscal tear and osteoarthritis. *N Engl J Med* 2013;368:1675–84.
- Sihvonen R, Paavola M, Malmivaara A, et al. Arthroscopic partial meniscectomy versus sham surgery for a degenerative meniscal tear. N Engl J Med 2013;369:2515–24.
- Kirkwood BR, Sterne JA, Ratios R, et al. Essential medical statistics. Oxford, UK: Blackwell Science Ltd, 2003: 241–2.