

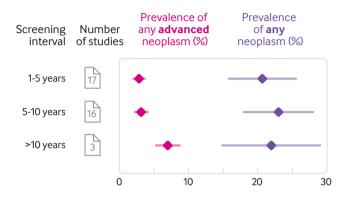
## I'd like to see your colon again in...

Implications for frequency of colorectal cancer surveillance from two studies

Colonoscopy and biopsy are the cornerstone of the diagnosis of colorectal cancer. For those with negative test results, different countries have different policies about whether and how often to reapeat such tests. Two studies published simultaneously in *The BMJ* investigate how often neoplasms are identified after negative tests at different time points, and by different providers. This graphic summarises their results.

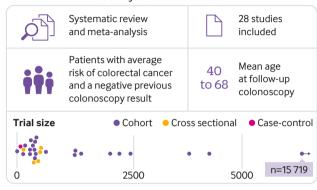
## Study 1: Follow-up of negative colonoscopy

Heisser and colleagues find that detection of advanced neoplasms within 10 years of a colonoscopy is rare, suggesting that current US and German guidelines of 10 year colonoscopy screening intervals may be adequate. However, potential sex differences suggested by some studies require further study.





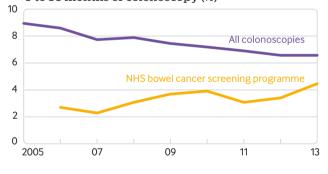
#### Study characteristics



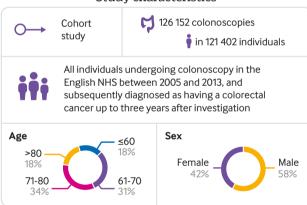
## Study 2: Quality of colonoscopy provider

Burr and colleagues investigated the occurrence of colorectal cancer within three years of a colonoscopy where no cancer was found. This is a key measure of the quality of colonoscopy and represents a missed opportunity to diagnose cancer earlier or even prevent it. Rates have fallen, but are still too high, and there is wide variation among colonoscopy providers in England.

# Diagnosis of colorectal cancer within 6 to 36 months of colonoscopy (%)



### Study characteristics



They also found that rates of post-colonoscopy colorectal cancer were higher for colonoscopies undertaken by independent providers than for those performed by NHS providers. Some of the lowest rates are in the NHS bowel cancer screening programme, where the quality of colonoscopy is high.

#### Overall findings

With high quality colonoscopy, screening more frequently than every 10 years appears to offer little benefit. However, a shorter interval may be required after lower quality screening. It also seems that individual factors such as age and sex should be taken into acount to determinine how often to screen. Further research is required to set screening intervals on a more individual basis.

© 2019 BMJ Publishing Group Ltd.

Outcomes at follow-up of negative colonoscopy in average risk population: systematic review and meta-analysis

Heisser et al

the**bmj** Re

Read the full article online

http://bit.ly/BMJcolfol

Variation in post-colonoscopy colorectal cancer across colonoscopy providers in English National Health Service: population based cohort study

Burr et al

the**bm**j

Read the full article online

http://bit.ly/BMJvarcol



See more visua summaries











