

# May 2022 • National Association of State Boards of Education

# The Impact of COVID-19 on Math Achievement

geometry. Jaden is expected to know that one pound equals 16 ounces and that he can use division to convert ounces into pounds. But he doesn't. His teachers in previous grades covered those concepts in classes he missed due to the challenges

Should his math teacher deliver grade-level content to Jaden and his classmates, knowing that Jaden lacks the prerequisite skills and concepts to thrive? Or should she remediate by teaching the entire class fourth-grade material, which potentially robs Jaden of the chance to outperform expectations?<sup>5</sup> These questions plagued educators long before COVID-19. But given what test results say about unfinished learning, particularly in math, the need for answers is even more urgent.

of remote learning, family illness, or a

variety of other obstacles.

**Research on Unfinished Learning** 

Research from district-level interim assessments in many ways mirror what state assessments reveal about the impact of school closures and disruptions due to COVID-19.6 For many years, districts have used these assessments, typically administered three times annually, to gather data teachers can use to guide instruction and support for students. With the cancellation of the 2020 state summative assessments during the pandemic, interim assessments also became critical tools for policymakers and researchers, providing a window into student achievement during an unprecedented series of disruptions to teaching and learning.

Our research draws on results from Curriculum Associates' i-Ready Diagnostic Assessment, taken by more than 10 million students across the country. Local diagnostic assessments, Without urgent attention, the problem of unfinished learning will compound as students advance to later grades.

Jennifer Sattem, Matt Dawson, and Elizabeth Peyser

were proficient in math, down from 48 percent in 2019.<sup>2</sup> Many states saw similar results. National research by McKinsey & Company concluded that students were four months behind in math at the beginning of the 2021-22 school year.3 What makes the results such a cause for alarm is the sequential nature of math learning. Math skills build like a staircase. Teaching a second grader how place value relates to addition and subtraction computation allows them to understand multiple-digit multiplication in the fourth grade, which leads to concepts, such as the distributive property, in algebra. The challenges older students face relate directly to the degree to which they built a strong foundation in elemen-

tary and middle school. A student's

mastery of fractions in the elementary

years is a strong predictor of success

in algebra and overall advanced math

factors like socioeconomic status.4

achievement, even when controlling for

Consider the difficulty confronting

Jaden, a sixth grader who started this

school year with fourth-grade math

proficiency, as he attempts to solve a

sixth-grade word problem: Maria goes to

the coffee shop. The store offers a pound of

coffee for \$9 or 8 ounces for \$5. Which is

States' annual testing data for spring

2021 showed that unfinished learn-

ing in the wake of COVID-19 is most

pronounced—and most troubling—in math. In Texas, nearly 40 percent of

students failed the state's math exam

in 2021. In Indiana, only 37 percent

requires a new skill built off numbers and operations, algebra and algebraic thinking, measurement and data, and

The problem requires that Jaden

compare two ratios, a progression that

www.nasbe.org

the better bargain?

like i-Ready, provide some of the best data available on student achievement over the previous two years. In our most recent research on unfinished learning—the fourth in a series—we examined student learning in the fall of 2021 compared with a pre-pandemic historical average.<sup>7</sup>

We found that fewer students in elementary and middle school started the 2021–22 school year ready for grade-level work. Every elementary and middle school grade exhibited unfinished learning in reading and math in fall 2021. However, students in early elementary grades, who are typically still learning to read, have not yet caught up to pre-pandemic on-grade-level performance. In math, the percentage of students who are on grade level is not yet reaching pre-pandemic levels in most grades, and the gaps are largest in upper-elementary and middle school grades (figure 1).

While the majority of students experienced academic setbacks, the pandemic has not

affected all students in the same way or to the same degree. The conditions of education during the pandemic exacerbated longstanding inequities in learning for students of color and students in lower-income communities. Demographic data show fewer students in schools serving mostly Black and Latino students than White students and fewer students in lower-income zip codes started the 2021–22 school year on grade level.

# **Unfinished Learning in Math**

Across our research and the most recent results from annual state assessments, one finding remains consistent: Students lost more ground in math than in reading. Why math? Students mostly learn math in school, especially as they get older. Parents are not as comfortable teaching math as they are reading to their children, and some math instruction does not translate as well to a virtual learning environment.

The findings from fall 2021 show that fewer

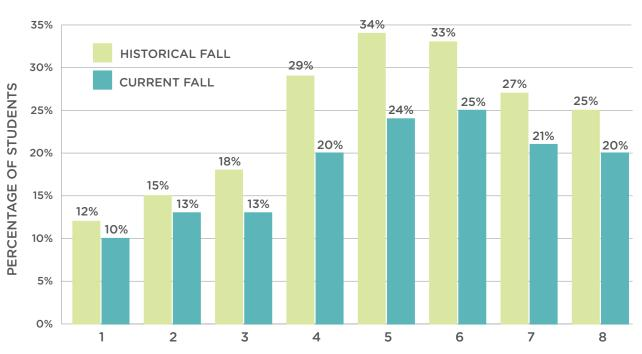
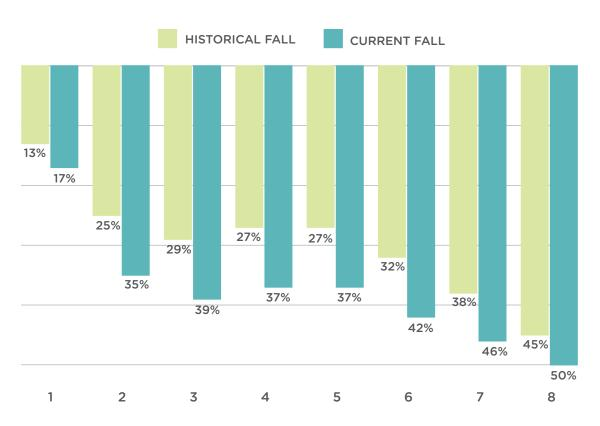


Figure 1. Grade 1-8 Students on Grade Level in Math, Fall 2021 and Historical Averages (percent)

Source: Curriculum Associates, "Understanding Student Learning: Insights from Fall 2021," Research Report No. 2021-17 (North Billerica, MA: Author, November 2021). The sample includes 3,331,943 students who took an i-Ready Diagnostic in math in school during the fall of the 2021-22 school year. The historical sample includes over eight million students who took the fall i-Ready Diagnostic in the previous three years in the same schools included in the current fall sample. Methodology, sample details, and study limitations are in the full report.

Figure 2. Grade 1-8 Students Two or More Grades below Their Chronological Grade in Math, Fall 2021 and Historical Average (percent)



Source: Curriculum Associates, "Understanding Student Learning: Insights from Fall 2021," Research Report No. 2021-17 ((North Billerica, MA: Author, November 2021). The sample includes 3,331,943 students who took an i-Ready Diagnostic in math in school during the fall of the 2021-22 school year. The historical sample includes over eight million students who took the fall i-Ready Diagnostic in the previous three years in the same schools included in the current fall sample. Methodology, sample details, and study limitations are in the full report.

students started the 2021-22 school year prepared to learn foundational math skills.8 Fewer students in fourth grade were performing at grade level, and more students were performing two or more grades below, a 10 percentage point difference in fall 2021 compared with historical averages (figure 2).

We chose to highlight fourth grade here because students' ability to meet fourth grade benchmarks is a strong predictor of later academic success.9 It is an essential grade to develop and master skills that prepare students for moving on to more advanced math, like algebra, that will be required throughout their secondary education.

Simply looking at the overall numbers does not tell the whole story. As shown in figure 3,

more students were struggling across the underlying domains at the start of fourth grade, which illustrates the depth of the issue: It is not just a subset of knowledge and skills that were affected but all math knowledge and skills. While only fourth grade data are shown, the same pattern exists across all grades.

# **Accelerating Math Learning**

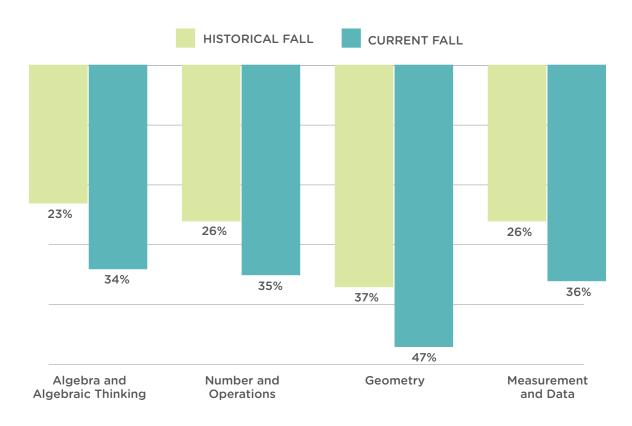
If a student misses a science class on cumulus clouds, for example, she will not necessarily struggle with the life cycle of a frog three months later. Likewise, teachers forced to skip a chapter on the War of 1812 do not have to scramble to catch up students before they begin the unit on the American Civil War. But what

It is not just a subset of knowledge and skills that were affected but all math knowledge and skills.

does "accelerated learning" look like for math,

www.nasbe.org

Figure 3. Grade 4 Students Two or More Grades below Their Chronological Grade by Math Domains, Fall 2021 (percent)



Source: Curriculum Associates, "Understanding Student Learning: Insights from Fall 2021," Research Report No. 2021-17 (North Billerica, MA: Author, November 2021). The sample includes 535,677 students who took an i-Ready Diagnostic in math in school during fall of the 2021-2022 school year. The historical sample includes 1,509,412 students who took the fall i-Ready Diagnostic in the previous three years in the same schools included in the current fall sample.

Great educators ask kids questions, over and over, until the missing step on the staircase reveals itself. which at first glance might not appear to lend itself to acceleration?

Is it possible for educators to help students like Jaden catch up without stunting academic achievement by teaching content below his grade level? If so, what is a realistic, pedagogically sound way to confront unfinished learning?

There's one answer, and great educators already do it. They ask kids questions, over and over, until the missing step on the staircase reveals itself—until they have identified the specific foundational concepts that students are missing. Then they help students master those concepts while they are also learning the current year's material.

In the example of Jaden's sixth grade word problem, the goal of the lesson was to learn to create equivalent ratios, which can be done with multiplication and ratio tables. By pinpointing Jaden's missing foundational skills, his math teacher can tailor his instruction so he can answer the problem. That might mean reviewing how many ounces there are in a pound, reminding him how to create ratio tables, giving Jaden access to a calculator so he can convert ounces into pounds, or embedding a mini-lesson on conversions into the lesson, which serves the dual purpose of building Jaden's foundational skills while teaching him grade-appropriate material. The teacher and student can maintain the on-grade-level thinking of proportional relationships while not letting it turn into a lesson on division.

That's all. It does not require a new program or a radical approach to instruction. It requires teachers to identify skill gaps with precision

Tutoring, afterschool programs, and new curricula can be effective tools for remediation, but the work to complete unfinished learning must begin in the classroom, with teachers discovering where their students need support and then building that support into the lesson. It requires that teachers have time, resources, and support from their school and district leaders to meet students where they are without compromising grade-level mastery.

# **Implications for Policy**

The data on unfinished learning are alarming. It would be understandable if educators' first reaction is despair and their second is to ramp up remediation. But America's schools cannot remediate their way to equity, especially because COVID-19 exacerbated inequities that were already there. In addition, students who are furthest behind have not seen learning growth sufficient to make up for the initial disruptions and unfinished learning from spring 2020.<sup>10</sup>

In response to the widened learning gaps, states have vowed to accelerate student learning, and state education agencies have emphasized investments in programs and initiatives that will help students recover. For example, Arizona created the Acceleration Academies Grant Program to offer teachers added professional development in best practices in math and literacy instruction. 11 Virginia has committed its education department and school divisions to emphasizing "acceleration, not remediation." 12

State policymakers have unique opportunities to help more districts, schools, and educators gain access to high-quality, on-grade-level, equitable math instruction through intentional, strategic support. Just as teachers must identify areas in which their students need the most targeted help, we recommend that state policymakers identify strategic actions that will lead to the most impactful changes for students.

■Accelerating instruction is not simply moving students through academic content or standards faster. It requires intentional decision making about what students must learn to

be proficient in current and future courses. State boards can make sure that states have processes in place to develop a shared understanding of essential math content and standards that engage teachers, content experts, and instructional leaders in decision making.<sup>13</sup>

- States can ensure that teachers have access to high-quality math curricula and resources that support just-in-time prerequisite support and acceleration to on-grade-level instruction. States such as Louisiana, Texas, and Massachusetts are using state processes for review of curriculum materials to ensure that educators have access to high-quality materials. Their reviews outline clear expectations for curriculum materials and the materials' alignment to state academic standards. High-quality curriculum maintains coherence across grade levels and concepts and includes multiple access points for students.
- In order to best support students, states must provide resources for and prioritize professional development that emphasizes deep math understanding, progressions of learning, and conceptual understanding. Just as states have dedicated funding to additional professional development in the science of reading, states should consider additional funding to focus on deepening teacher understanding of math. States can leverage research on effective teaching practices that outlines strategies to support instruction no matter where that instruction takes place. 

  14

In COVID-19's wake, many state boards are making critical decisions regarding many competing priorities. Research has brought into focus the true extent of the need. The data point to the glaring need for more focus on math instruction. In order to address students' needs for accelerated learning, decision makers must take into account the content areas, grade levels, and communities most in need of additional support.

cannot remediate their way to equity, especially because COVID-19 exacerbated inequities that were already there.

America's schools

Jennifer Sattem is senior director of research strategy, Matt Dawson is director of efficacy and implementation research, and Elizabeth Peyser is national director, content and implementation at Curriculum Associates.

cont'd on page 43

May 2022 • National Association of State Boards of Education

<sup>&</sup>lt;sup>1</sup>Emily Donaldson and Corbett Smith, "Nearly 4 out of 10 Texas Students Failed State Math Exams in 2021," *Dallas News*, June 29, 2021.

<sup>&</sup>lt;sup>2</sup>Arika Herron, "ILEARN 2021 Results Show Pandemic's Impact on Learning Could Take Years to Recover From," *Indianapolis Star*, July 14, 2021.

<sup>&</sup>lt;sup>3</sup>Emma Dorn et al., "Covid-19 and Education: An Emerging

### cont'd from page 11...The Impact of COVID-19...

K-Shaped Recovery" (McKinsey & Company, December 17, 2021).

<sup>4</sup>Robert S. Siegler et al., "Early Predictors of High School Mathematics Achievement," *Psychological Science* 23, no. 7 (2012): 691–97.

<sup>5</sup>TNTP, "The Opportunity Myth: What Students Can Show Us about How School Is Letting Them Down—and How to Fix It," web page (2018), https://tntp.org/publications/view/student-experiences/the-opportunity-myth.

<sup>6</sup>Curriculum Associates, "Academic Achievement at the End of the 2020–2021 School Year: Insights after More Than a Year of Disrupted Teaching and Learning," research brief (North Billerica, MA: Author, June 2021), https://www.curriculumassociates.com/-/media/mainsite/files/iready/iready-understanding-student-needs-paper-spring-results-2021.pdf; Karyn Lewis et al., "Learning during COVID-19: Reading and Math Achievement in the 2020–21 School Year," brief (NWEA Center for School and Student Progress, July 2021); Renaissance Learning, "How Kids Are Performing: Tracking the School-Year Impact of COVID-19 on Reading and Mathematics Achievement," special report series (Wisconsin Rapids, WI: Author. Spring 2021 edition).

<sup>7</sup>Curriculum Associates, "Understanding Student Learning: Insights from Fall 2021," Research Report No. 2021-17 (North Billerica, MA: Author, November 2021), https://www.curriculumassociates.com/-/media/mainsite/files/iready/iready-understanding-student-learning-paper-fall-results-2021.pdf.

<sup>8</sup>Curriculum Associates, "Academic Achievement at the End of the 2020–2021 School Year."

<sup>9</sup>Siegler et al., "Early Predictors."

<sup>10</sup>Matt Dawson, "The Impact of COVID-19 on Student Academic Growth in 2020-2021," Curriculum Associates Research Report No. 19 (North Billerica, MA: Curriculum Associates, December 2021), https://www.curriculum associates.com/-/media/mainsite/files/i-ready/iready-covid growth-research-paper-2021.pdf.

<sup>11</sup>Arizona Department of Education, "Arizona Department of Education Releases Statewide Assessment Results from School Year 2020/2021," press release, August 27, 2021.

<sup>12</sup>Virginia Department of Education, "2020–2021 SOL Test Results Reflect National Trends, Unprecedented Challenges," press release, August 26, 2021.

<sup>13</sup>National Council of Teachers of Mathematics, "Moving Forward: Mathematics Learning in the Era of COVID-19" (Reston, VA: NCTM, June 2020), https://www.nctm.org/ uploadedFiles/Research\_and\_Advocacy/NCTM\_NCSM\_ Moving\_Forward.pdf.

<sup>14</sup>National Council of Teachers of Mathematics, *Principles to Actions: Ensuring Mathematical Success for All* (Reston, VA: NCTM, 2015).

### cont'd from page 17...The Urgent Need for Tailored Math Instruction

<sup>9</sup>Alanna Bjorklund-Young and Jay Plasman, "Reducing the Achievement Gap: An Empirical Analysis of Middle School Math Performance in Six States and Washington, D.C.," (Baltimore: Johns Hopkins University School of Education, April 2019).

<sup>10</sup>Chrys Dougherty and Steve Fleming, "Getting Students On Track to College and Career Readiness: How Many Catch Up from Far Behind?" ACT, November 2012, eric. ed.gov/?id=ED542022.

<sup>11</sup>Nebraska Department of Education, "NSCAS Growth," web page (updated November 29, 2021), https://www.education.ne.gov/assessment/nscas-growth/; State of Georgia, "Innovative Assessment Demonstration Authority (IADA) Annual Performance Report Year 2: 2020–21" (August 31, 2021), https://gadoe.org/Curriculum-Instruction-and-Assessment/Assessment/Documents/Flexibility/Georgia\_Year2APR\_August2021.pdf.

<sup>12</sup>U.S. Department of Education, Office of Elementary and Secondary Education, "American Rescue Plan School Emergency Relief State Plans" (January 31, 2022), https:// oese.ed.gov/offices/american-rescue-plan/american-rescueplan-elementary-and-secondary-school-emergency-relief/ stateplans.

## cont'd from page 31...10 Lessons Learned...

while offering innovative opportunities to get students ready for life beyond the standards.

Bonus: The state-level working of the system is so far removed from the general classroom that it is incumbent on state leaders to make extra effort to communicate and network with practitioners.

<sup>1</sup>Richard DuFour et al., *Learning by Doing: A Handbook for Professional Learning Communities at Work* (Bloomington, IN: Solution Tree Press, 2013).

<sup>2</sup>Ron Ritchhart, Creating Cultures of Thinking: The 8 Forces We Must Master to Truly Transform Our Schools (Jossey-Bass, 2015).

<sup>3</sup>Grant Wiggins and Jay McTighe, *The Understanding by Design Guide to Advanced Concepts in Creating and Reviewing Units* (Alexandria, VA: ASCD, 2012).

### cont'd from page 36...Mulling Changes...

(2002): 399-483.

<sup>13</sup>Sheri Stover and Cindra Holland, "Student Resistance to Collaborative Learning," *International Journal for the Scholarship of Teaching and Learning* 12, no. 2 (2018): 8.
 <sup>14</sup>Brigid Barron, "When Smart Groups Fail," *The Journal of the Learning Sciences* 12, no. 3 (2003): 307–59.

<sup>15</sup>Jennifer Langer-Osuna, "How Brianna Became Bossy and Kofi Came Out Smart: Understanding the Trajectories of Identity and Engagement for Two Group Leaders in a Project-Based Mathematics Classroom," *Canadian Journal of Science, Mathematics, and Technology Education* 11, no. 3 (2011): 207–25.

<sup>16</sup>Elizabeth G. Cohen and Rachel A. Lotan, *Designing Groupwork: Strategies for the Heterogeneous Classroom*, 3rd edition (New York: Teachers College Press, 2014).

<sup>17</sup>Boaler and Staples, "Creating Mathematical Futures."

<sup>18</sup>Jo Boaler, "Promoting 'Relational Equity' and High Mathematics Achievement through an Innovative Mixed Ability Approach," *British Educational Research Journal* 34, no. 2 (2008): 167–94.

<sup>19</sup>Megan Staples, "Promoting Student Collaboration in a Detracked, Heterogeneous Secondary Mathematics Classroom," in Nasir et al., eds., *Mathematics for Equity*. <sup>20</sup>Tanya LaMar and Jo Boaler, "The Importance and Emergence of K-12 Data Science," *Phi Delta Kappan*, July 12, 2021.

www.nasbe.org 43